Form 8781 April, 1921

LIST or PARTS



MACHINE No. 123-1

THE SINGER MANUFACTURING COMPANY From the library of: Superior Sewing Machine & Supply LLC

INDEX

PAG	Ð
Accessories	1
BOBBIN WINDER	2
FOOT LIFTER PARTS	3
Machine No. 123-1	7
NUMERICAL LIST OF PARTS	7
Obsolete Parts	4
THREAD UNWINDER	3

Copyright, U. S. A., 1918, 1920 and 1921 by The Singer Manufacturing Co. All Rights Reserved for All Countries

INSTRUCTIONS FOR ORDERING

In ordering from this list, use ONLY the part NUMBER in the FIRST column.

The number stamped on a Sewing Machine part is in every case the number of the single part only.

Every combination of parts sent out as such has its specific number, which, although not stamped on the parts, must be used when ordering the combination.

Each number always indicates the SAME PART in whatever list it appears, or for whatever machine.

The letters after some of the numbers indicate the style of finish only, as follows:

- A. Hardened, Polished and Plated.
- B. Polished and Plated
- C. Hardened only.
- D. Polished only.
- E. Soft, not Polished.
- F. Hardened and Polished.
- G.
- H. Blued.
- J. Plated only.
- K. Hardened and Plated.
- L. Brass or Gilt.
- M. Oxidized.
- P. Japanned.
- R. Parkerized.

These letters MUST BE USED when they appear in the list; and AFTER the number as in the list.


In this series

- 1 to 1500 and 50001 to 51500 are Screw Numbers.
- 1501 to 1800 are Nut Numbers.
- 1801 to 2000 are Roller Numbers.
- 2001 to 50000 and 52001 and upward are numbers of Machine Parts.

The figures in the second column refer only to the plates, illustrating the parts, and are NOT TO BE USED in ordering.

Parts marked with an asterisk (*) are furnished only when repairs are made at factory.

When ordering parts which differ as to GAUGE (the distance between seams) the GAUGE as well as the NUMBER MUST BE GIVEN on order.



MACHINE No. 123-1

LIST OF PARTS COMPLETE

7

MACHINE No. 123-1

FOR SEWING CANVAS BELTING UP TO 5% INCH AND RUBBER BELTING UP TO 1/2 INCH THICK AND UP TO 12 INCHES WIDE. TWO NEEDLES, TWO CYLINDER SHUTTLES. GAUGES FROM | TO 11/2 INCHES, CONTINUOUS FEED ACTUATED BY WORM AND WORM WHEEL, VIBRATING NEEDLE BAR AND PRESSER BAR, SCREW GUIDE HAVING LOCKING DEVICE TO ASSIST THE OPERATOR IN MAKING ONE FULL TURN OF THE SCREW GUIDE WHEN CHANGING FROM ONE LINE OF STITCHING TO THE NEXT. FEED ROLLS 41/2 INCHES IN DIAMETER. THE LENGTH OF THE UPPER FEED ROLL IS 19 INCHES AND THE LOWER FEED ROLL 25 INCHES. MECHANISM FOR RAISING THE UPPER FEED ROLL IS FITTED ON THE FRONT OF THE MACHINE AND CAN BE OPERATED BY EITHER HAND OR FOOT. THE FEED ROLLS ARE OPEN AT THE END FOR THE ENTRANCE OF ENDLESS BELTS AND ARE POSITIVELY DRIVEN. THE MACHINE IS FITTED WITH AN OIL CUP ON THE TOP OF THE ARM FOR OILING THE SHUTTLES AND ARM SHAFT WRIST BEARING, THE OIL BEING CARRIED BY OIL TUBES. IN THE OPERATION OF THE MA-CHINE THE BALANCE WHEEL TURNS FROM INSTEAD OF TO-WARD THE OPERATOR. LIFT OF PRESSER FOOT 7/8 INCH. LIFT OF UPPER FEED ROLL 7/8 INCH.

NO. P	LATE			N	AME						
and the second											
*123001		Arm			• • • •				•••	• •	•
19785	8343	"	Dowe	l Pin.						• •	
54897	8334	"	Oil Ci	up							
50347e	8352	"	Screw								
43263	8334	"	"	Wash	ner.						
123002	8330	"	Shaft								
16969	8334	"	"	Back	Bea	ring O	il Ci	up.			
123003	8333	"	**	Bushi	ing	(bronze	e) fo	r 12	309	1.	
123004	8332	"	"	"	1	(back)					
949d	8353	"	"	"		"	Set	Scre	ew.		
123005	8332	"	"			(front)					
840e	8353	"	"	"		"	Set	Sere	ew.		
123006	8333	"	"	"		(intern	nedia	ate).			
129E	8353	"	"	"			•	Set	Sc	re	w
123007		"	"	Gear	(15	teeth)	wit	h 85	58c,	, fe	or
		12	3210.								

NO.	PLATE	NAME
123008		Arm Shaft Gear (16 teeth) with 858c, for
		123211
123009	8333	Arm Shaft Gear (17 teeth) with 858c, for
		123212
123010		Arm Shaft Gear (18 teeth) with 858c, for
		123213
123011		Arm Shaft Gear (19 teeth) with 858c, for
		123214
123012		Arm Shaft Gear (20 teeth) with 858c, for
100010		123215
123013		Arm Shaft Gear (21 teeth) with 858c, for
100014		123216
123014		Arm Shaft Gear (22 teeth) with 858c, for 123217
123015		Arm Shaft Gear (23 teeth) with 858c, for
120010		123218
123016		Arm Shaft Gear (24 teeth) with 858c, for
		123219
123017		Arm Shaft Gear (25 teeth) with 858c, for
10001	00.51	123220
16964 858c	8351 8355	Arm Shaft Gear Key
11913	8332	" Side Cover
	8353	" " " Hinge Screw
123018		Balance Wheel with 344c
16964	8351	" " Key
344c	8354	" " Set Screw
*123020		Bed
389р	8353	" Oil Hole Screw
123021	8332	Belt Shifter (left)
123253	8332	" " (right)
123022	8332	" " Frame with two 363c
123023	8332	" " Connection (forked)
		with 50084c and 50195c
50084c	8355	Belt Shifter Frame Connection Set Screw
, 17D	8353	" " " Hinge Screw
50195c	8353	" " Position Screw
123024	8333	" " Guide Rod
21543	8334	" " " " Collar with
		450c
450c	8355	Belt Shifter Frame Guide Rod Collar Set
		Screw
123025	8333	Belt Shifter Frame Sliding Rod
123026	8333	" " " Bracket
1396d	8353	<i></i>
		Screw

8

NO. PLATE	NAME
21543 8334	Belt Shifter Frame Sliding Rod Collar with 450c
450c 8355	Belt Shifter Frame Sliding Rod Collar Set
	Screw
437c 8355	Belt Shifter Frame Sliding Rod Set Screw
123027 8333	" " Latch
946p 8353	" " Hinge Screw
123028 8334	" " " Plate
2049 8334	" " " Position Pin
1177р 8353	" " " Screw
19510 8334	" " " Spring
19613 8334	" " " Hook
959d 8353	" " " Screw
2049 8334	" " " Stop Pin
123029 8332	" " Lever with 50084c and 50195c
50084c 8355	" " " Set Screw
123030 8333	" " " Handle
1512e 8342	" " " Nut
50195c 8353	" " Position Screw
123031 8332	" " " Shaft
363c 8355	" " Set Screw
123032 8332	Crank Connecting Rod with 123033,
	123034 and two 50486E
*123033	Crank Connecting Rod Cap
123034 8343	On Tube
50486e 8353	Durew
123035 8334	" " Hinge Pin " " " Cotter
9082 8334	. Cotter
	Pin Crank Connecting Rod Hinge Pin Set
690d 8353	Screw
123036 8331	Feed Roll (lower) with two 605c
123037 8351	" " " Key
605c 8355	" " Set Screw
123038 8331	" " (upper)
123039 8333	" " Adjusting Pitman (left)
50487E 8352	
004011 0002	Hinge Screw
1759E 8355	Feed Roll (upper) Adjusting Pitman (left)
1199E 0000	Nut.
123040 8333	Feed Roll (upper) Adjusting Pitman
123040 8333	(right)
100011 0000	
123041 8332	recu non (apper) majasens
2.	(right) Bracket.
1062E 8354	
	(right) Bracket Screw

From the library of: Superior Sewing Machine & Supply LLC

NO. PLAT	- Milling
9842 8334	
	(right) Bracket Screw Washer
50487E 8355	
	(right) Hinge Screw
1503E 835	
10001 000	(apper) najusting fittinan
100040 000	(right) Nut
123042 833:	(apper) najusting intinan
	Coupling
123043	- Feed Roll (upper) Adjusting Pitman
	complete, Nos. 1503E, 1759E, 123039,
	123040 and 123042
123044 833	
	with 344c.
123045 833	
	Connecting Link
50488p 8352	2 Feed Roll (upper) Auxiliary Lifting Arm
	Connecting Link Hinge Screw (left)
50487E 8355	
	Connecting Link Hinge Screw (right).
344c 8354	
0110 000.	Set Screw.
123047 8332	
120011 0002	Shoft
123048 8335	Shaft 5 Feed Roll (upper) Auxiliary Lifting Arm
120010 0000	Shaft Collar with two 436c
436c 8355	Food Doll (mana) A 31
1000 0000	5 Feed Roll (upper) Auxiliary Lifting Arm Shaft Collar Set Screw
25303 8334	Food Dell (inser) Dell : 14:
123049 8336	
123050 8336	Bearing
123050 8550 123051 —	Case
125051	- ced from (upper) Dan Dearing Case com-
	plete, Nos. 123049, 123050, 123052,
123052 8336	three 50489E and sixty 25303
50489E 8354	a cod aton (apper) Dan Dearing Case Cap
90489E 8394	
58868 8351	Screw.
129p 8353	Feed Roll (upper) Ball Bearing Case Key
	Set Screw
$\begin{array}{rrrrrrrrrrrrrrrrrrrrrrrrrrrrrrrrrrrr$	Driving Shaft
120004 8330	Collar
443c 8355	with two 443c.
4430 8355	Feed Roll (upper) Driving Shaft Collar Set
123055 8330	Screw.
	Feed Roll (upper) Lifting Arm with 344c
344c 8354 123057 8336	" Set Screw
123057 8336	" " " " Shaft

10

NO. PLATE	NAME
123058 8335	Feed Roll (upper) Lifting Arm Shaft
· · · · · · · · · · · · · · · · · · ·	Collar with two 434c
434c 8355	Feed Roll (upper) Lifting Arm Shaft Collar
1010 0000	Set Screw
123059 8331	Feed Roll (upper) Lifting Lever with 354c
123060 8335	" " " " Clamping
125000 0555	Lever with 1396D
1396p 8353	Feed Roll (upper) Lifting Lever Clamping
10300 0000	Lever Clamping Screw
50490p 8352	Feed Roll (upper) Lifting Lever Clamping
001000 0002	Lever Hinge Screw
123061 8336	Feed Roll (upper) Lifting Lever Guard
125001 0550	Plate
1177p 8353	Feed Roll (upper) Lifting Lever Guard
11110 0000	Plate Screw
123062 8351	Feed Roll (upper) Lifting Lever Key
354c 8354	" " " " Set Screw
123063 8336	""""Shaft
123064 8336	" " " " " Crank
120004 0000	with 354c
123065 8343	Feed Roll (upper) Lifting Lever Shaft
123003 0345	Crank Pin
354c 8354	Feed Roll (upper) Lifting Lever Shaft
504C 0504	Crank Set Screw
50154p 8353	Feed Roll (upper) Oil Hole Screw
36006 8334	" " " " " Washer
123066 8331	" " Position Arm
731E 8352	
1193p 8353	
123067 8336	
123068 8336	
123008 8350 129p 8353	
123054 8335	
120004 0000	443c
443c 8355	
123069 8335	
123009 8355 1672c 8355	
43263 8334	
45205 0554	Washer
123070 8336	
123070 8330 123071 8331	
1186p 8353	
123073 8351	
429c 8355	
123074 8334	
123074 8334 123075 8336	
605c 8355	
0000 8000	, Otres controller.

From the library of: Superior Sewing Machine & Supply LLC

NO. PLATE NAME 1646E 8355 Feed Roll (upper) Sleeve Screw Centre Nut 123076 8330 "Bracket (intermediate)	NO. F	LATE			ME	
123076 8330 "Bracket (intermediate)						
123077 8330 """ Bracket (intermediate) 123077 8330 """"""""""""""""""""""""""""""""""""			eed Roll	(upper)	Sleeve Scr	ew Centre Nut
4389 8343 """"""""""""""""""""""""""""""""""""			Shar	t	•••••••••	
731E 8352 " " " " Sowel Pin 731E 8352 " " " " Cleft) 731E 8352 " " " " Dowel Pin 731E 8352 " " " " Screw 123079 8337 " " " " Screw 123080 " " Collar with two 434c 123080 " " OtivingGear (4steeth) for 123210 123081 " " " (47teeth) for 123211 123082 8337 " " " (45teeth) for 123212 123083 " " (44teeth) for 123213 123084 " " " (44teeth) for 123215 123085 " " " " " (44teeth) for 123215 123085 " " " " " " " " " " 123079 12307 " " " " " " <				Bracke	et (interme	
123078 8336 """"""""""""""""""""""""""""""""""""						
123073 3350 """"""""""""""""""""""""""""""""""""						Screw
13389 8352 """"""""""""""""""""""""""""""""""""					(left)	
123079 8337 """"""""""""""""""""""""""""""""""""						
123019 8357 """"""""""""""""""""""""""""""""""""					DC	
123058 8335 " Collar with two 434c					(right).	
434c 8355 " " Set Screw	and the second				" 5	Screw
123080 " " Driving Gear (48 teeth) for 123210 123081 " " " Uriving Gear (48 teeth) for 123211 123081 " " " " (47 teeth) for 123211 123082 8337 " " " " (46 teeth) for 123212 123083 " " " " (45 teeth) for 123213 123084 " " " " (45 teeth) for 123213 123085 " " " " (41 teeth) for 123214 123086 " " " " " (41 teeth) for 123215 123086 " " " " " (41 teeth) for 123216 123087 " " " " " (41 teeth) for 123218 123088 " " " " (41 teeth) for 123218 123089 " " " " (39 teeth) for 123219 123090 " " " " Screw 779E 8352 " " " " Screw 123092 8331 " " " " Screw 123093 8351 " " " " Screw 123094 8337 " " " " Screw 123095 8351 " " " " Strew 123094 8337 " " " " Strew 123095 8351 " " " " " Strew 123095 8351 " " " " " Strew 123094 8337 " " " " Strew 123095				Collar	with two	434c
123080 — " <td></td> <td>8355</td> <td></td> <td></td> <td>Set Screw</td> <td></td>		8355			Set Screw	
123081 — " <td></td> <td></td> <td></td> <td>Driving(</td> <td></td> <td></td>				Driving(
123082 8337 """""""(46 teeth) for 123212 123083 """"""""(45 teeth) for 123213 123084 """""""(41 teeth) for 123214 123085 """"""(41 teeth) for 123215 123086 """""(41 teeth) for 123216 123087 """""(41 teeth) for 123217 123086 """"(41 teeth) for 123217 123087 """""(41 teeth) for 123218 123089 """""(39 teeth) for 123219 123090 """""(31 teeth) for 123219 123090 """""(38 teeth) for 123220 123091 8330 """"(38 teeth) for 123220 123091 8330 """""(38 teeth) for 123220 123092 8331 """""(38 teeth) for 123220 123093 8351 """"""(38 teeth) for 123220 123092 8331 """"""(38 teeth) for 123220 123093 8351 """""""(38 teeth) for 123220 123092 8331 """"""(38 teeth) for 123220 123093 8351 """"""(Serew	and a second				" (47 tee	th) for 123211
123083 """"""""""""""""""""""""""""""""""""		3337				
123084 """"""""""""""""""""""""""""""""""""	123083 -			"		
123085 — " <td>123084 -</td> <td></td> <td>" "</td> <td>"</td> <td></td> <td></td>	123084 -		" "	"		
123086 """"""""""""""""""""""""""""""""""""	123085 -		" "	"	" (43 tee	th) for 123215
123087 """"""""""""""""""""""""""""""""""""	123086 -		" "	"		
123088 """"""""""""""""""""""""""""""""""""	123087 -		" "	"		
123089 — " <td>123088 -</td> <td></td> <td>" "</td> <td>"</td> <td></td> <td></td>	123088 -		" "	"		
123090 — " " " " (38teeth) for 123220 123091 8330 " " " Bracket 779E 8352 " " " Screw 123092 8331 " " " Cover 1186b 8353 " " " Cover 123093 8351 " " " Screw 123094 8337 " " " Key 123095 8351 " " " Key 123094 8337 " " " Key 123095 8351 " " " Key 123095 8351 " " " Set Screw 123095 8357 " " " Set Screw 123096 8337 " " " " Bracket 20677 8343 " " " " " " 50491E 835	123089 -			"		
123091 8330 """"""Bracket	123090 -			"		
779E 8352 """"""""""""""""""""""""""""""""""""	123091 8	3330		"		
123092 8331 """""Cover 1186b 8353 """""Screw 123093 8351 """"Key 123094 8337 """"Key 123095 8351 """"Key 123095 8351 """"Key 123095 8351 """""Key 448c 8355 """"Key 448c 8355 """"Set Screw 123096 8337 """""Shaft 123097 8337 """"""Staft 123097 8337 """"""Staft 123097 8337 """"""Staft 123097 8337 """""""Staft 123097 8337 """"""""Staft 123097 8337 """""""""""""""""""""""""""""""""""""	779E 8	3352		"	" "	
1186b 8353 """"""Key 123093 8351 """"Key 123094 8337 """"Worm with two 448c 123095 8351 """"Key 448c 8355 """"Key 448c 8355 """""Set Screw 123096 8337 """"""Shaft 123096 8337 """""""Shaft 123097 8337 """"""""Shaft 123097 8337 """"""""""""""" 123097 8337 """"""""""""""""" 123097 8337 """""""""""""""""" 123097 8337 """""""""""""""""""""" 123097 8337 """"""""""""""""""""""" 123098 8352 Feed Shaft Driving Worm Shaft Bracket Screw	123092 8	331			" Cover	
123093 8351 " " " Key 123094 8337 " " " Worm with two 448c 123095 8351 " " " Key 123095 8357 " " " Set Screw 123096 8337 " " " " Bracket 123097 8337 " " " " " " 123097 8337 "	1186p 8	353		"		Sarow
123094 8337 " " " Worm with two 448c 123095 8351 " " " Key 448c 8355 " " " Key 123096 8337 " " " Set Screw 123096 8337 " " " Set Screw 123097 8337 " " " Bracket 123097 8337 " " " " Bracket 123097 8337 " " " " Bracket 20677 8343 " " " " " " 50491E 8352 Feed Shaft Driving Worm Shaft Bracket Screw " " " 123098 8335 Feed Shaft Driving Worm Shaft Bushing (intermediate) bronze … 1 190b 8353 Feed Shaft Driving Worm Shaft Bushing (lower)	123093 8	351		"	" Kow	
123095 8351 """"""Key 448c 8355 """""""""""""""""""""""""""""""""""""				" 1	Vorm with	148a
448c 8355 """""""""""""""""""""""""""""""""""""						
123096 8337 """""""""""""""""""""""""""""""""""""				"		
123097 8337 """""""""""""""""""""""""""""""""""""				"	" Sha	Screw
20677 8343 "				"	i ina	
Dowel Pin. 50491E 8352 Feed Shaft Driving Worm Shaft Bracket Screw. 123098 8335 Feed Shaft Driving Worm Shaft Bushing (intermediate) bronze. 190D 8353 Feed Shaft Driving Worm Shaft Bushing (intermediate) Screw. 123099 8335 Feed Shaft Driving Worm Shaft Bushing (lower). 123100 8335 Feed Shaft Driving Worm Shaft Bushing (upper). 123101 8337 Feed Shaft Driving Worm Shaft Gear				• 44		
50491E 8352 Feed Shaft Driving Worm Shaft Bracket Screw. 123098 8335 Feed Shaft Driving Worm Shaft Bushing (intermediate) bronze. 190b 8353 Feed Shaft Driving Worm Shaft Bushing (intermediate) Screw. 123099 8335 Feed Shaft Driving Worm Shaft Bushing (lower). 123100 8335 Feed Shaft Driving Worm Shaft Bushing (upper). 123101 8337 Feed Shaft Driving Worm Shaft Gear	20011 0		Dowel D	in		
123098 8335 Feed Shaft Driving Worm Shaft Bushing (intermediate) bronze 190D 8353 Feed Shaft Driving Worm Shaft Bushing (intermediate) Screw 123099 8335 Feed Shaft Driving Worm Shaft Bushing (lower)	50491 - 8					· · · · · · · · · · · · · · · · · · ·
123098 8335 Feed Shaft Driving Worm Shaft Bushing (intermediate) bronze	JUIJIE 3	002 Fe	Sarow	Driving	, worm S.	nait Bracket
(intermediate) bronze 190b 8353 Feed Shaft Driving Worm Shaft Bushing (intermediate) Screw 123099 8335 Feed Shaft Driving Worm Shaft Bushing (lower) 123100 8335 Feed Shaft Driving Worm Shaft Bushing (upper) 123101 8337 Feed Shaft Driving Worm Shaft Gear	122008 8	225 E.	od SL-ft	 D		
190b 8353 Feed Shaft Driving Worm Shaft Bushing (intermediate) Screw	120098 8	555 re	ed Shart	Driving	worm Si	nait Bushing
(intermediate) Screw 123099 8335 Feed Shaft Driving Worm Shaft Bushing (lower) 123100 8335 Feed Shaft Driving Worm Shaft Bushing (upper) 123101 8337 Feed Shaft Driving Worm Shaft Gear	1000 8	059 E.	(interme	diate) br	onze	
123099 8335 Feed Shaft Driving Worm Shaft Bushing (lower)	1900 8	555 Fe	ed Shaft	Driving	Worm Sh	haft Bushing
(lower) 123100 8335 Feed Shaft Driving Worm Shaft Bushing (upper) 123101 8337 Feed Shaft Driving Worm Shaft Gear	100000		Interme	nate) Se	rew	• • • • • • • • • • • •
123100 8335 Feed Shaft Driving Worm Shaft Bushing (upper)	123099 83	335 Fe	ed Shaft	Driving	Worm Sh	aft Bushing
(upper) 123101 8337 Feed Shaft Driving Worm Shaft Gear		-	(lower)			
(upper) 123101 8337 Feed Shaft Driving Worm Shaft Gear	123100 83	335 Fe	ed Shaft	Driving	Worm Sh	aft Bushing
123101 8337 Feed Shaft Driving Worm Shaft Gear			(upper).			
(beyel) with 50084c	123101 83	337 Fe	ed Shaft	t Drivin	g Worm	Shaft Gear
((bevel) w	vith 5008	4c	

From the library of: Superior Sewing Machine & Supply LLC

NO.	PLATE	NAME
123102	8335	Feed Shaft Driving Worm Shaft Gear
		Driving Pinion
123103	8335	Feed Shaft Driving Worm Shaft Gear
		Driving Pinion Stud
123104	8334	Feed Shaft Driving Worm Shaft Gear
		Driving Pinion Stud Oil Tube with
		64848
64848	8334	Feed Shaft Driving Worm Shaft Gear
		Driving Pinion Stud Oil Tube Oil Cup
4340	8355	Feed Shaft Driving Worm Shaft Gear
1010	. 0000	Driving Pinion Stud Set Screw
100105	0971	Feed Shaft Driving Worm Shaft Gear Key
123105	8351	" " " " " " Set
500840	3355	
100100	0000	Screw Feed Shaft Driving Worm Shaft Gear
123106	8338	Washer
100105	0000	Feed Shaft Driving Worm Washer
123107	8339	" " " " Wheel with
123108	8337	
100100	0991	354c Feed Shaft Driving Worm Wheel Case
123109	8331	and Worm Shaft Bracket
20677	8343	Feed Shaft Driving Worm Wheel Case
		. and Worm Shaft Bracket Dowel Pin
50492	E 8352	Feed Shaft Driving Worm Wheel Case
		and Worm Shaft Bracket Screw
123110	8337	Feed Shaft Driving Worm Wheel Case
		Cover (small) with two 50084c
1394	d 8353	Feed Shaft Driving Worm Wheel Case
		Cover (small) Screw
41544	8334	Feed Shaft Driving Worm Wheel Case
		Cover (small) Screw Washer
50084	c 8355	Feed Shaft Driving Worm Wheel Case
		Cover (small) Set Screw
123111	8337	Feed Shaft Driving Worm Wheel Case
		Cover (small) Washer (leather)
123112	8337	Feed Shaft Driving Worm Wheel Case
		Cover (large)
123113	8337	Feed Shaft Driving Worm Wheel Case
		Cover (large) Packing (paper)
190	D 8353	Feed Shaft Driving Worm Wheel Case
	0000	Cover (large) Serew.
123114	8338	Feed Shaft Driving Worm Wheel Case
100110	0000	Lubricant Hole Cover Feed Shaft Driving Worm Wheel Case
123115	8339	Lubricant Hole Cover Chain with 9010
		and 25030

From the library of: Superior Sewing Machine & Supply LLC

NO. PLA	TE NAME
25030 83	
	Lubricant Hole Cover Chain Hook
9010 83	39 Feed Shaft Driving Worm Wheel Case
	Lubricant Hole Cover Chain Screw Eve
50493 83	54 Feed Shaft Driving Worm Wheel Case
	Plug Screw (large)
123116 833	39 Feed Shaft Driving Worm Wheel Case
	Plug Screw (large) Washer (leather)
50494 83.	54 Feed Shaft Driving Worm Wheel Case
•	Plug Screw (small)
123117 83	
354c 83	
123118 834	40 " " Gear with 429c
123119 83	51 " " " Key
429c 83	55 " " Set Screw
123120 833	31 Guide (left) with 344c
. 344c 83	54 " " Set Screw
123121 833	31 " (right) with 344c
344c 833	54 " " Set Screw
123122 833	30 "Adjusting Rod (screw)
8841 834	40 " " Bracket
3012 834	43 " " " Dowel Pin.
123D 835	
8842 833	39 " " " Collar with two 446c
446c 835	Det Derew
123123 833	i range with two
	437c
437c 835	s and hajasting four Flange bet belew.
8843 833	- Italia wheel with
	8844
8844 833	and a search and a
3012 834	
123124 833	. Locking Devel with
1005 005	311c and 9010
1307c 835	- contrajusting rou houring hever imige
011 00*	Screw
311c 835	The start and start hour hour hour hour
2014 000	Screw.
8914 833	be and the fusing from Locking Lever
0010 099	Spring.
9010 833	Level
123125 833	Spring Hook.
690p 835	and hajasting hou houring hever stop
0900 035	
25446 8339	Screw 9 Guide Adjusting Rod Locking Lever
20110 000	Wesher
	Washer

From the library of: Superior Sewing Machine & Supply LLC

NO. PLATE	NAME
123126 8340	Guide Connecting Rod
123127 8330	" Rod (lower)
445c 8355	" " " Set Screw
123128 8340	" " (upper)
445c 8355	" " " Set Screw
43165 8340	" " Bracket (intermediate) with
	three 445c
3012 8343	Guide Rod Bracket (intermediate) Dowel
	Pin
123p 8353	Guide Rod Bracket (intermediate) Screw
43166 8340	" " (left) with two 445c
3012 8343	" " " " Dowel Pin
123p 8353	" " " Screw
123129 8340	" " (right) with 445c
3012 8343	" " " Dowel Pin
0012 0010	(long)
2022 8343	Guide Rod Bracket (right) Dowel Pin
1011 0010	(short)
1025 0259	Guide Rod Bracket (right) Screw
123p 8353 123130 —	Leg
	" Screw
779E 8352	Needle Bar.
123254 8338	Needle Bar complete, Nos. 123254, 123256
123255	to 123260, two 1492p and four 1512E.
100100 0000	Needle Bar and Presser Bar Rock Shaft
123133 8338	" " " " " " " "
123134 8340	
000 00-0	Bracket Needle Bar and Presser Bar Rock Shaft
338E 8352	Bracket Screw
100105 : 0000	Needle Bar and Presser Bar Rock Shaft
123135 8338	Crank (back) with 795c and 51827
0000 0040	Needle Bar and Presser Bar Rock Shaft
8873 8343	Crank (back) Pin
	Needle Bar and Presser Bar Rock Shaft
795c 8354	Crank (back) Set Screw
51007 0000	Needle Bar and Presser Bar Rock Shaft
51827 8339	Crank (back) Roller and Stud
100100 0000	Needle Bar and Presser Bar Rock Shaft
123136 8338	Crank (front) forked, with two 50124E
8873 8343	Needle Bar and Presser Bar Rock Shaft
8873 8343	Crank (front) Pin
50124E 8354	Needle Bar and Presser Bar Rock Shaft
50124E 8554	Crank (front) Clamping Screw
9119 8339	Needle Bar and Presser Bar Rock Shaft
9118 9938	Crank (front) Slide Block
123137 8339	Needle Bar and Presser Bar Rock Shaft
120107 8009	Crank (front) Slide Block Hinge Pin.
	Grank (HOIL) Slide block Hillge FILL.

From the library of: Superior Sewing Machine & Supply LLC

NO. PLATE	NAME
448c 8355	Needle Bar and Presser Bar Rock Shaft
	Crank (front) Slide Block Hinge Pin
102120 0240	Set Screw.
123138 8340	Needle Bar and Presser Bar Rocking
100100 0000	Frame
123139 8338	Needle Bar and Presser Bar Rocking
000 0050	Frame Guide (lower)
690d 8353	Needle Bar and Presser Bar Rocking
100110 0000	Frame Guide (lower) Screw
123140 8338	Needle Bar and Presser Bar Rocking
	Frame Guide (upper)
690d 8353	Needle Bar and Presser Bar Rocking
	Frame Guide (upper) Screw
123141 8339	Needle Bar and Presser Bar Rocking
	Frame Position Block
1177р 8353	Needle Bar and Presser Bar Rocking
	Frame Position Block Screw
123142 8339	Needle Bar Bushing
123143 8338	" " Connecting Bracket with 692D
692d 8354	" " " Clamping
	Screw
123145 8341	Needle Bar Connecting Link
50503c 8354	" " " Hinge Screw
	IIIIGC DUICW
50504c 8355	" " " " " " "
	" " " " " " " " " Set Screw
	" " Set Screw. Needle Clamp Stud (left) with 2269
50504c 8355	" " Set Screw. Needle Clamp Stud (left) with 2269 " " " " " " " " " " " " " " " " "
50504c 8355 123256 8342	" " Set Serew. Needle Clamp Stud (left) with 2269 " " " " " " " " " " " " " " " " "
50504c 8355 123256 8342 123257 8342	" " " " " " " " " " " " " " " " " " "
50504c 8355 123256 8342 123257 8342 123258 8342	" " " " " " " " " " " " " " " " " " "
50504c 8355 123256 8342 123257 8342 123258 8342 123259 8342	" " " " " " " " " " " " " " " " " " "
50504c 8355 123256 8342 123257 8342 123258 8342 123259 8342 2269 8342	" " " " " " " " " " " " " " " " " " "
50504c 8355 123256 8342 123257 8342 123258 8342 123259 8342 2269 8342 1512E 8342	" " " " " " " " " " " " " " " " " " "
50504c 8355 123256 8342 123257 8342 123258 8342 123259 8342 2269 8342 1512£ 8342 123260 8342	" " " " " " " " " " " " " " " " " " "
50504c 8355 123256 8342 123257 8342 123258 8342 123259 8342 2269 8342 1512£ 8342 123260 8342 1492D 8342	" " " " " " " " " " " " " " " " " " "
50504c 8355 123256 8342 123257 8342 123258 8342 123259 8342 2269 8342 1512£ 8342 123260 8342 1492D 8342	" " " " " " " " " " " " " " " " " " "
50504c 8355 123256 8342 123257 8342 123258 8342 123259 8342 2269 8342 1512E 8342 123260 8342 1492D 8342 123151 8341	" " " " " " " " " " " " " " " " " " "
50504c 8355 123256 8342 123257 8342 123258 8342 123259 8342 2269 8342 1512E 8342 123260 8342 1492D 8342 123151 8341	" " " " " " " " " " " " " " " " " " "
$\begin{array}{cccc} 50504c & 8355 \\ 123256 & 8342 \\ 123257 & 8342 \\ 123258 & 8342 \\ 123259 & 8342 \\ 2269 & 8342 \\ 1512\varepsilon & 8342 \\ 123260 & 8342 \\ 1492\nu & 8342 \\ 123151 & 8341 \\ 123245 & \end{array}$	" " " " " " " " " " " " " " " " " " "
50504c 8355 123256 8342 123257 8342 123258 8342 123259 8342 123259 8342 123260 8342 123260 8342 123260 8342 123151 8341 123245 381b 8353	" " " " " " " " " " " " " " " " " " "
50504c 8355 123256 8342 123257 8342 123258 8342 123259 8342 123259 8342 123260 8342 123260 8342 123260 8342 123151 8341 123245 381b 8353 123152 8341	" " " " " " " " " " " " " " " " " " "
$\begin{array}{ccccc} 50504c & 8355 \\ 123256 & 8342 \\ 123257 & 8342 \\ 123258 & 8342 \\ 123259 & 8342 \\ 2269 & 8342 \\ 123260 & 8342 \\ 123260 & 8342 \\ 123151 & 8341 \\ 123151 & 8353 \\ 123152 & 8341 \\ 123153 & 8341 \\ 123154 & 8340 \\ 123155 & 8340 \\ 123155 & 8340 \\ \end{array}$	" " " " " " " " " " " " " " " " " " "
$\begin{array}{ccccc} 50504c & 8355 \\ 123256 & 8342 \\ 123257 & 8342 \\ 123258 & 8342 \\ 123259 & 8342 \\ 2269 & 8342 \\ 1512\varepsilon & 8342 \\ 123260 & 8342 \\ 123260 & 8342 \\ 123151 & 8341 \\ 123151 & 8353 \\ 123152 & 8341 \\ 123153 & 8341 \\ 123154 & 8340 \\ \end{array}$	" " " " " " " " " " " " " " " " " " "
$\begin{array}{ccccc} 50504c & 8355 \\ 123256 & 8342 \\ 123257 & 8342 \\ 123258 & 8342 \\ 123259 & 8342 \\ 2269 & 8342 \\ 123260 & 8342 \\ 123260 & 8342 \\ 123151 & 8341 \\ 123245 & \\ \hline & & & & \\ 381b & 8353 \\ 123152 & 8341 \\ 123153 & 8341 \\ 123154 & 8340 \\ 123155 & 8340 \\ 123155 & 8340 \\ \end{array}$	" " " " " " " " " " " " " " " " " " "
50504c 8355 123256 8342 123257 8342 123258 8342 123259 8342 123259 8342 123259 8342 123260 8342 123260 8342 123151 8341 123245 381b 8353 123152 8341 123153 8341 123154 8340 123155 8340 123155 8340 724b 8353	" " " " " " " " " " " " " " " " " " "
$\begin{array}{ccccc} 50504c & 8355 \\ 123256 & 8342 \\ 123257 & 8342 \\ 123258 & 8342 \\ 123259 & 8342 \\ 2269 & 8342 \\ 123260 & 8342 \\ 123260 & 8342 \\ 123151 & 8341 \\ 123151 & 8341 \\ 123152 & 8341 \\ 123152 & 8341 \\ 123155 & 8340 \\ 123155 & 8340 \\ 123155 & 8340 \\ 123155 & 8340 \\ 123155 & 8340 \\ 123155 & 8340 \\ 123155 & 8340 \\ 123155 & 8340 \\ 123155 & 8340 \\ 123156 & 8342 \\ \end{array}$	""""""""""""""""""""""""""""""""""""
$\begin{array}{ccccc} 50504c & 8355 \\ 123256 & 8342 \\ 123257 & 8342 \\ 123258 & 8342 \\ 123259 & 8342 \\ 2269 & 8342 \\ 123260 & 8342 \\ 123260 & 8342 \\ 123151 & 8341 \\ 123151 & 8341 \\ 123152 & 8341 \\ 123152 & 8341 \\ 123155 & 8340 \\ 123155 & 8340 \\ 123155 & 8340 \\ 123155 & 8340 \\ 123155 & 8342 \\ 58863 & 8342 \\ 58863 & 8342 \\ \end{array}$	""""""""""""""""""""""""""""""""""""

From the library of: Superior Sewing Machine & Supply LLC

NO. PLATE	NAME
1741c 8342	Oil Cup (large) Valve Nut
123157 8340	Oil Cup (large) complete, Nos. 724D,
	123154, 123155, two 123261 and three
	each 1654c, 1741c, 58863 and 123156
123261 8342	Oil Cup (large) Position Pin
123158 8341	" " (small)
123159 8341	" " " Cover
724D 8353	" " " " Hinge Screw
123160 8342	" " " Tube
58863 8342	" " Valve (brass) with 58864
00000 0000	
00001	Handle (brass)
10010 0011	LUCK INUU
1741c 8342	INUU
123161 8341	Oil Cup (small) complete, Nos. 724D,
	1654c, 1741c, 58863 and 123158 to
	123160.
1177р 8353	Oil Cup (small) Screw
123162 8359	" Pipe for oiling inside shuttle
123163 8359	" " " outside shuttle
123164 8342	" " Strap (back)
690d 8353	" " " Screw
123165 8342	" " " (front)
690d 8353	" " " Screw
123166 8343	" Tube for oiling 123032
123167 8343	" " " " 123169
123168 8343	" " " oscillating shaft bearing
123269 8343	" " " arm shaft intermediate
	bearing
123169 8340	Oscillating Segment (bronze) with two
	692p
692p 8354	Oscillating Segment Clamping Screw
123170 8340	" " Connection
123171 8340	" " " Hinge Pin
9082 8334	
0002 0001	Cotter Pin
141E 8353	Oscillating Segment Connection Hinge Pin
1111 0000	Set Screw
123172 8344	Oscillating Shaft
123173 8341	" " Collar with two 434c
434c 8355	" " Set Screw
123174 8341	" " Pinion with 448c
20677 8343	" " " Pin
448c 8355	" " Set Screw
123175 8344	Presser Bar
$123175 8344 \\123176 8345$	" " Guide Bracket with 454c
$123176 8345 \\123177 8345$	" " " Guide Dracket with 4540
	" " " Guide
169F 8345	Screw

NO. PLATE	NAME
3012 8343	Presser Bar Guide Bracket Pin
454c 8345	" " " Set Screw
123262 8344	" " Spring (flat)
123263 8344	" " " Holder
123264 ——	Presser Bar Spring Holder complete, Nos.
	164E, 1606C, 50323D, 123263 and 123265
123265 8345	Presser Bar Spring Holder Cap with four
	19877
19877 8345	Presser Bar Spring Holder Cap Pin
164E 8345	" " " " Screw
123181 8341	""""Connecting Link """""""""
50142D 8353	
100100 0015	Cap Screw.
123182 8345	Presser Bar Spring Holder Connecting
109109 0945	Link Hinge Stud
123183 8345	Presser Bar Spring Holder Connecting
50495p 8352	Link Hinge Stud Cotter Pin Presser Bar Spring Holder Connecting
30493D 8532	Link Stop Screw
123182 8345	Presser Bar Spring Holder Hinge Stud
123182 8345	" " " " " " Cot-
120100 - 0040	ter Pin
50323p 8354	Presser Bar Spring Regulating Screw
1606c 8355	" " " " Lock
10000 0000	" " " " Lock
123266 8341	Presser Bar Spring Plunger
123267	Presser Bar Spring Plunger complete, Nos.
	51828, 123188, 123189 and 123266
123187 8341	Presser Bar Spring Plunger Bushing
1396d 8353	" " " " . " Set
	Screw
51828 8345	Presser Bar Spring Plunger Roller
123188 8345	""""""Stud """""""
123189 8345	
	Cotter Pin
123190 8346	Presser Bar Spring Lifting Cam (two
	pieces) with 832c and two 1177E
1177E 8353	Presser Bar Spring Lifting Cam Screw
832c 8355	" " " " " Set Screw " " " Releasing Lever with
123191 8346	Releasing Lever with
11025 0959	1193D.
1193D 8353	Presser Bar Spring Releasing Lever Clamp- ing Screw
123192 8346	Presser Bar Spring Releasing Lever Shaft
120102 0040	(eccentric)
50496p 8354	Presser Bar Spring Screw
123193 8341	" Foot with 50497c
	2.500 WITH 00101010101010101010101010101010101010

NO. P	LATE	NAME
50497c 8	8354	Presser Foot Clamping Screw
11622 8	8345	" " Spring
	8339	" " " Hook
	8345	" " " Screw
	8330	Pulley (loose) with 448c and 123195
	8355	" Oil Stop Screw
Contractor (1978) Section 1	8343	" " Tube (brass)
	8340	
	8342	" Sleeve " " Retaining Block
	8347	Shuttle (inside) Bobbin
	8347	
		Centre Fill
	7817	Cymider with 45275
123237 -	1	43274 with 1323F
0		and 123236
	8347	Shuttle (inside) Cylinder Hinge Pin
	8347	Laten
	8348	ringe Pin
	8348	Spring
	7817	r rame
	8347	" " Tension Spring
	8347	" " Regulating Screw
123238 8	8347	Shuttle (inside, cylinder) 4 in. diam.,
		complete, Nos. 8777, 16901, 19869,
		43236, 43239, 43240 and 123237
	8347	Shuttle (outside) Bobbin
	8347	" " Centre Pin
	8348	" " Cylinder with 43273
123240 -		" " 43282 with 1323F
		and 123239
8777 8	8347	Shuttle (outside) Cylinder Hinge Pin
43235 8	8348	" " " Latch
43236 8	8348	" " " Hinge Pin
19869 8	8348	" " " Spring
43242	7819	" " Frame
123239 8	8348	" " Tension Spring
1323f 8	8347	" " Regulating Screw
123241 8	8348	Shuttle (outside, cylinder) 4 in. diam.,
		complete, Nos. 8777, 16901, 19869,
		43235, 43236, 43242 and 123240
8901 8	8344	Shuttle Driver with two 445c
43209 8	8344	" " Bracket
20677 8	8343	" " Dowel Pin
338e 8	8352	" " Screw
8873 8	8343	" " Pin
445c	8355	" " Set Screw
123197	8344	" Race Body (left)
123198	8344	" " " (right)

8781 - 2

From the library of: Superior Sewing Machine & Supply LLC

NO. PLATE	NAME
50498d 8354	Shuttle Race Body Adjusting Screw
58277 8343	" " " Dowel Pin
123199 8342	" " Separating Collar
123200 8344	" " Ring (left)
123201 8344	" " (right)
660d 8353	" " " Screw
16957 8342	" " Spring
123202	Shuttle Race (flexible) complete, Nos.
	123197, 123198, 123200, 123201, two
	each 50498b, 123199 and six each 660b
	and 16957
123203 8346	Shuttle Race Clamping Bracket
50499e 8354	" " " Screw
8786 8349	Tension Disc
1535e 8349	" Regulating Thumb Nut
8787 8349	" " " Washer
710e 8349	" Screw Stud
8788 8349	" Spring
123204 8349	" Thread Eyelet
123204 8349	Thread Eyelet (side of arm) long
43155 8349	" " " " short
123268 8345	" Guard (front of arm)
207p 8345	" " " " Screw
2269 8342	" " " " Steady Pin
123206 8349	" " (side of arm)
123207 8350	" Guide Roller
123208 8350	" " " Cover
50500c 8350	" " " Screw
123209 8350	" " " Thread Guard
123210	" Take-up Cam (48 stitches to the
	foot) with 432c and 50504c
123211	Thread Take-up Cam (44 stitches to the
120211	foot) with 432c and 50504c
123212 8344	Thread Take-up Cam (40 stitches to the
120212 0011	foot) with 432c and 50504c
123213	Thread Take-up Cam (37 stitches to the
120210	foot) with 432c and 50504c
123214	Thread Take-up Cam (34 stitches to the
120211	foot) with 432c and 50504c
123215	Thread Take-up Cam (32 stitches to the
120210	foot) with 432c and 50504c
123216	Thread Take-up Cam (30 stitches to the
120210	foot) with 432c and 50504c
123217	Thread Take-up Cam (28 stitches to the
/	foot) with 432c and 50504c
123218	Thread Take-up Cam (26 stitches to the
	foot) with 432c and 50504c
	1000, and 1020 and 000010

From the library of: Superior Sewing Machine & Supply LLC

NO.	PLATE	NAME
123219)	Thread Take-up Cam (24 stitches to the
		foot) with 432c and 50504c
123220) ——	Thread Take-up Cam (23 stitches to the
		foot) with 432c and 50504c
16930	8343	Thread Take-up Cam Pin
432	2c 8355	" " Set Screw
123246	6 8346	" " Lever
123248	3	Thread Take-up Lever complete, Nos.
		202p, 1513j, 1865, 50502c, 50547c,
		123223, 123224, 123226, 123246, 123247
		and two each 1547p, 19160 and 123225
50501	lc 8352	Thread Take-up Lever Hinge Screw
123223	8 8349	" " " Oil Tube
123224	4 8349	" " " " Strap
202	2р 8349	
		Screw
1865	5 8349	Thread Take-up Lever Roller and Screw
		Stud
1513	3J 8349	Thread Take-up Lever Roller and Screw
		Stud Nut
123247	8350	Thread Take-up Lever Thread Guiding
		Pin
123223	5 8350	Thread Take-up Lever Thread Guide
		Roller (large)
123226	8 8350	Thread Take-up Lever Thread Guide
		Roller (large) Cover
19160	0 8350	Thread Take-up Lever Thread Guide
		Roller (small)
50502	2c 8350	Thread Take-up Lever Thread Guide
		Roller Screw for 123225
50547	7c 8350	Thread Take-up Lever Thread Guide
		Roller Screw for 19160.
1547	7р 8350	Thread Take-up Lever Thread Guide
1		Roller Screw Nut.
123227		Thread Take-up Lever Washer
	BD 8350	DUIGW
123228		Work Guard Rod
123229		Oramp
	5D 8353	" " " Hinge Screw " " " Thumb Screw
984	4D 8353	Thumb Screw

ACCESSORIES

NO.	PLATE			NAME	2							
123235	8356	Wrench	for 501	24				 			 	
*60669		"	Socket.					 		 		
9374	8358	"										

From the library of: Superior Sewing Machine & Supply LLC

ACCESSORIES

NO.	PLATE	NAME
*123242		Wrench Socket Shank
123243	8356	" " " Handle
123244	8356	Wrench complete for 1512, Nos. 9374,
		60669, 123242 and 123243
11140	8356	Wrench for 731, 50491 and 50492
40552	8356	" " 50347 and 50496
43884	8356	" " 354 and 363
58843	8356	" and Screw Driver for 1513
58844	8356	" for 344
61638	8356	Threading Wire

BOBBIN WINDER

(AUTOMATIC)

NO.	PLATE	NAME
22491	8358	Bobbin Position Pin
123230	8332	Bracket
338e	8352	" Screw
43173	8357	Frame
123231	8357	" Bracket
1343д	8353	" " Screw
567D	8353	" Hinge Screw
43175	8357	" Plate
164d	8345	" " Screw
43270	8357	Friction Pulley with 43271, two 448c and
		ten 15405
43271	8357	Friction Pulley Ring (leather)
15405	8358	" " " Rivet
448c	8355	" Set Screw
43179	8357	Spindle
454c	8345	" Set Screw
43180	8357	" Shaft with 454c and 22491
43181	8357	Stop Latch with 1177D
43182	8357	" " Arm with 454c
2022	8343	" " " Pin
454c	8345	" " " Set Screw
1177 р	8353	" " Clamping Screw
7585	8357	" " Hinge Pin
123204	8349	Thread Eyelet
123232		Bobbin Winder, Nos. 164D, 567D, 2022,
		7585, 43173, 43175, 43179 to 43182,
		43270 and 123231
123233		Bobbin Winder (automatic) complete,
		Nos. 123230, 123232 and two each 338E
		and 1343D
8790	8358	Tension Disc

From the library of: Superior Sewing Machine & Supply LLC

BOBBIN WINDER

NO. PLATE	NAME
1560c 8358	Tension Regulating Thumb Nut
850e 8358	" Screw Stud
1517e 8358	" " " Nut
8791 8358	" Spring
8905 8358	" " Washer
123249	Tension complete, Nos. 850E, 1517E,
	1560c, 8791, 8905 and two 8790
123250 8357	Tension Bracket
123251	Tension Bracket complete, Nos. 123249,
	123250 and 123252
690d 8353	Tension Bracket Screw
123252 8358	" " Thread Eyelet

THREAD UNWINDER PARTS

60401	8359	Base with two 446c
27724	8359	Rod
446c	8355	" Set Screw
27555	8359	Spool Pin
60203	8359	Thread Guide (cone)
60402	8359	" " Holder with 447c and two
		286D
286d	8358	Thread Guide Holder Thumb Screw
447c	8358	" " Set Screw
60403	8359	Thread Unwinder complete, Nos. 27555,
		60203, 60401, 60402 and two each 27724
		and wood screws 2 in. No. 10

FOOT LIFTER PARTS

NO.	PLATE		N	AMI	2
61619	8359	Treadle.			
61620	8359	"	Bracket.		
61621	8358				
61624	8359	Treadle	complete	, N	os. 61619 to 61621
27639	8359	"	Pitman I	Rod	(lower)
14707	8359	"			(upper)
9079	8358				Clamp with 354c
3540	8354	"	"	"	" Screw
123270	8359				mplete, Nos. 14707,
		27639	and two	907	79

THREAD UNWINDER

FOR TWO LARGE SPOOLS, CONES OR COPS OF THREAD

NO.	PLATE	NAME	
41877	8359	Arm with 436c and two 1177D	
436c	8355	" Set Screw	

THREAD UNWINDER

NO.	PLATE	NAME
41879	8359	Rod
435c	8358	" Set Screw
41880	8359	Spindle
1177d	8353	" Clamping Screw
41881	8358	" Disc
575e	8358	" Screw
17738	8358	" "Washer
41883	8359	Thread Guide
123234	8359	Thread Unwinder complete, Nos. 41877,
		41879 and two each 575E, 17738, 41880,
		41881 and 41883

OBSOLETE PARTS

123046 8351 Feed Roll (upper) Auxiliary Lifting Arm Key 123056 8351 Feed Roll (upper) Lifting Arm Key 123072 8359 """"" Shaft Gear Case Cover 1396b 8353 """""""""""""""" 123131 8346 Needle Bar 123132 — Needle Bar complete, Nos. 1445н, 123131, 123146 to 123150 and four 1512E 50154b 8353 Needle Bar Connecting Bracket Cap Screw 123144 8360 """""""""<"" Washer	NO.	PLATE	NAME
123056 \$3351 Feed Roll (upper) Lifting Arm Key 123072 \$359 " " " Shaft Gear Case Cover 1396b \$353 " " " " " " " " " " " " " " " " " " "	123046	8351	Feed Roll (upper) Auxiliary Lifting Arm
123056 \$3351 Feed Roll (upper) Lifting Arm Key 123072 \$359 " " " Shaft Gear Case Cover 1396b \$353 " " " " " " " " " " " " " " " " " " "			Key
123072 8359 """""""""""""""""""""""""""""""""""""		8351	Feed Roll (upper) Lifting Arm Key
1396b 8353 """""""""""""" 123131 8346 Needle Bar 123132 — Needle Bar complete, Nos. 1445H, 123131, 123146 to 123150 and four 1512E 50154b 8353 Needle Bar Connecting Bracket Cap Screw 123144 8360 """""""""""""<"	123072	8359	" " " Shaft Gear Case Cover
123131 8346 Needle Bar 123132 — Needle Bar complete, Nos. 1445н, 123131, 123146 to 123150 and four 1512E 50154D 8353 Needle Bar Connecting Bracket Cap Screw 123144 8360 """"""""""""""<	13961	8353	· · · · · · · · · · · · · · · · · · ·
123131 8346 Needle Bar 123132 — Needle Bar complete, Nos. 1445н, 123131, 123146 to 123150 and four 1512E 50154D 8353 Needle Bar Connecting Bracket Cap Screw 123144 8360 """"""""""""""<			Screw
123132 Needle Bar complete, Nos. 1445н, 123131, 123146 to 123150 and four 1512E 50154D 8353 Needle Bar Connecting Bracket Cap Screw 123144 8360 """""""""""<"	123131	8346	Needle Bar
50154D 8353 Needle Bar Connecting Bracket Cap Screw 123144 8360 """"""""""<"	123132		Needle Bar complete, Nos. 1445H, 123131
50154D 8353 Needle Bar Connecting Bracket Cap Screw 123144 8360 """"""""""<"""			123146 to 123150 and four 1512E
123144 8360 " " " " " " " " "	50154p	8353	Needle Bar Connecting Bracket Can Screw
Washer	123144	8360	
			Washer
123146 8360 Needle Clamp Stud (left) with 2269	123146	8360	Needle Clamp Stud (left) with 2269
123147 8360 " " " (right) with 2269	123147	8360	" " (right) with 2269
123148 8360 " " " Collar (left)	123148	8360	" " " Collar (left)
123149 8360 " " " " (right)	123149	8360	" " " " (right)
123150 8360 " " Thread Guide	123150	8360	" " Thread Guide
1445н 8360 " " " Screw	1445н	8360	" " " Screw
596D 8353 Presser Bar Guide Bracket Guide Screw.	596d	8353	Presser Bar Guide Bracket Guide Screw.
123178 8359 " " Spring (lower)	123178	8359	" " Spring (lower)
123179 8359 ". " " (upper)	123179	8359	" " " (upper)
123180 8346 " " " Bracket with 432c	123180	8346	" " " Bracket with 432c
432c 8355 """""Set Screw	432c	8355	" " " Set Screw
123184 8346 " " " Plunger	123184	8346	
123185 — Presser Bar Spring Plunger complete, Nos.	123185		Presser Bar Spring Plunger complete, Nos.
51828, 123184, 123188 and 123189			51828, 123184, 123188 and 123189
123186 8360 Presser Bar Spring Plunger Adjusting Stud	123186	8360	Presser Bar Spring Plunger Adjusting Stud
1760E 8355 " " " " " " "	1760e	8355	<i>u u u u u u</i>
Lock Nut			Lock Nut.
1761E 8355 Presser Bar Spring Plunger Adjusting Stud	1761E	8355	Presser Bar Spring Plunger Adjusting Stud
Nut			Nut.

24

OBSOLETE PARTS

NAME

NO.	PLATE	NAME
123205 185н	8360 8360	Thread Eyelet (front of arm)
123221		" Take-up Lever
123222		
		202b, 1513 <i>j</i> , 1547b, 1865, 50502c, 123221, 123223, 123224, 123226 and two
9219	8360	each 9219 and 123225, use 123248 Thread Take-up Lever Bushing

FOR

MACHINE No. 123-1

NO.	PLATE	NAME
17d	8353	Belt Shifter Frame Connection Hinge
		Screw
	8353	Arm Side Cover Hinge Screw
	8353	Work Guard Rod Clamp Hinge Screw
123d	8353	Guide Adjusting Rod Bracket Screw
(the set of the set of	8353	" Rod Bracket (intermediate) Screw
	8353	" " " (left) Screw
123d	8353	" " (right) Screw
129 E	8353	Arm Shaft Bushing (intermediate) Set
		Screw
	8353	Feed Roll (upper) Ball Bearing Set Screw
129d	8353	" " " Shaft Bushing Set Screw
141E	8353	Oscillating Segment Connection Hinge Pin
		Set Screw
164 E	8345	Presser Bar Spring Holder Cap Screw for
		123264
164d	8345	Bobbin Winder Frame Plate Screw for
		123232
169f	8345	Presser Bar Guide Bracket Guide Screw
185н	8360	Thread Eyelet (front of arm) Screw, ob-
		solete
190d	8353	Feed Shaft Driving Worm Shaft Bushing
		(intermediate) Screw
190d	8353	Feed Shaft Driving Worm Wheel Case
		Cover (large) Screw
202d	8349	Thread Take-up Lever Oil Tube Strap
		Screw for 123222 and 123248
207d	8345	Thread Guard (front of arm) Screw
286d	8358	" Unwinder Thread Guide Holder
		Thumb Screw for 60402
311c	8355	Guide Adjusting Rod Locking Lever Lock
		Screw for 123124
338e	8352	Needle Bar and Presser Bar Rock Shaft
		Bracket Screw
338e	8352	Bobbin Winder Bracket Screw for 123233
338e	8352	Shuttle Driver Bracket Screw
344c	8354	Balance Wheel Set Screw for 123018
344c	8354	Feed Roll (upper) Auxiliary Lifting Arm
		Set Screw for 123044
344c	8354	Feed Roll (upper) Lifting Arm Set Screw
		for 123055
344c	8354	Guide (left) Set Screw for 123120

NO. PLATE	NAME
344c 8354	Guide (right) Set Screw for 123121
354c 8354	Feed Roll (upper) Lifting Lever Set Screw
	for 123059
354c 8354	Feed Roll (upper) Lifting Lever Shaft
	Crank Set Screw for 123064
354c 8354	Feed Shaft Driving Worm Wheel Set
	Screw
354c 8354	Foot Lifter Treadle Pitman Rod Clamp
	Screw for 9079
363c 8355	Belt Shifter Set Screw for 123022
381d 8353	Needle Plate Screw
389d 8353	Bed Oil Hole Screw
429c 8355	Feed Roll (upper) Shaft Gear Set Screw
	for 123070
429c 8355	Feed Shaft Gear Set Screw for 123118
432c 8355	Presser Bar Spring Bracket Set Screw for
100-0055	123180, obsolete Thread Take-up Cam Set Screw for 123210
432c 8355	to 123220
434c 8355	Feed Roll (upper) Lifting Arm Shaft
4340 8335	Collar Set Screw for 123058
434c 8355	Feed Shaft Collar Set Screw for 123058.
434c 8355	" " Driving Worm Shaft Gear
4940 0999	Driving Pinion Stud Set Screw
434c 8355	Oscillating Shaft Collar Set Screw for
1010 0000	123173
435c 8358	Thread Unwinder Rod Set Screw
436c 8355	Feed Roll (upper) Auxiliary Lifting Arm
	Shaft Collar Set Screw for 123048
436c 8355	Thread Unwinder Arm Set Screw for 41877
437c 8355	Belt Shifter Frame Sliding Rod Set Screw
437c 8355	Guide Adjusting Rod Flange Set Screw for
	123123
443c 8355	Feed Roll (upper) Driving Shaft Collar
	Set Screw for 123054
443c 8355	Feed Roll (upper) Shaft Collar Set Screw
	for 123054
445c 8355	Guide Rod (lower) Set Screw for 43165,
	43166 and 123129
445c 8355	Guide Rod (upper) Set Screw for 43165
	and 43166
445c 8355	Shuttle Driver Set Screw for 8901 Guide Adjusting Rod Collar Set Screw
446c 8355	for 8842
446c 8355	Thread Unwinder Rod Set Screw for 60401
440C 8355 447c 8358	" " Thread Guide Set Screw
1110 0000	for 60402

28

NO.	PLATE	NAME
448c	8355	Bobbin Winder Friction Pulley Set Screw for 43270
110-		Tor 45270
448C	8355	Feed Shaft Driving Worm Set Screw for .123094
448c	8355	Needle Bar and Presser Bar Rock Shaft
		Crank (front) Slide Block Hinge Pin
		Set Screw
448c	8355	Oscillating Shaft Pinion Set Screw for 123174.
448c	8355	Pulley Oil Stop Screw for 123194
	8355	
4000	8999	Belt Shifter Frame Guide Rod Collar Set
1500	0955	Screw for 21543.
450C	8355	Belt Shifter Frame Sliding Rod Collar
1=1	00.15	Set Screw for 21543
454C	8345	Bobbin Winder Spindle Set Screw for
1=1-	00.15	43180
454C	8345	Bobbin Winder Stop Latch Arm Set Screw
		for 43182
454c	8345	Presser Bar Guide Bracket Set Screw for
	00.50	123176
567d	8353	Bobbin Winder Frame Hinge Screw for
		123232
575e	8358	Thread Unwinder Spindle Screw for 123234
596d	8353	Presser Bar Guide Bracket Guide Screw, obsolete
605c	8355	Feed Roll (upper) Sleeve Screw Centre
605c		" (lower) Set Screw for 123036.
660D		Shuttle Race Ring Screw for 123030
683D		Thread Take-up Lever Washer Screw
690d	8353	Bobbin Winder Tension Bracket Screw
690d	8353	Crank Connecting Rod Hinge Pin Set Screw
690d	8353.	Guide Adjusting Rod Locking Lever Stop
		Screw
690d	8353	Needle Bar and Presser Bar Rocking
		Frame Guide (lower) Screw
690d	8353	Needle Bar and Presser Bar Rocking
		Frame Guide (upper) Screw
690D	8353	Oil Pipe Strap (back) Screw
690D		" " (front) Screw
692D		Needle Bar Connecting Bracket Clamping
0020	0001	Screw for 123143
692d	8354	Oscillating Segment Clamping Screw for
5020	0001	123169
710E	8349	Tension Screw Stud
. 1012	0010	

From the library of: Superior Sewing Machine & Supply LLC

NO. PLATE	NAME
724d 8353	Oil Cup (large) Cover Hinge Screw for
	123157
724d 8353	Oil Cup (small) Cover Hinge Screw for
	123161
731e 8352	Feed Roll (upper) Position Arm Screw
731e 8352	" Shaft Bracket (intermediate) Screw
731E 8352	" " " (left) Screw
731e 8352	" " " (right) Screw"
779e 8352	" " Driving Gear Bracket Screw
779E 8352	Leg Screw
795c 8354	Needle Bar and Presser Bar Rock Shaft
	Crank (back) Set Screw for 123135
832c 8355	Presser Bar Spring Lifting Cam Set Screw
	for 123190
840E 8353	Arm Shaft Bushing (front) Set Screw
850e 8358	Bobbin Winder Tension Screw Stud for
	123249
858c 8355	Arm Shaft Gear Set Screw for 123007 to
	123017
946d 8353	Belt Shifter Latch Hinge Screw
949p 8353	Arm Shaft Bushing (back) Set Screw
959d 8353	Belt Shifter Latch Spring Screw
984p 8353	Work Guard Rod Clamp Thumb Screw.
1062E 8354	Feed Roll (upper) Adjusting Pitman
10020 0001	(right) Bracket Screw
1177p 8353	Belt Shifter Latch Plate Screw
1177p 8353	Bobbin Winder Stop Latch Clamping
11110 0000	Screw for 43181
1177p 8353	Feed Roll (upper) Lifting Lever Guard
11110 0000	Plate Screw
1177p 8353	Needle Bar and Presser Bar Rocking
11110 0000	Frame Position Block Screw
1177p 8353	Oil Cup (small) Screw
1177D 8353	Thread Unwinder Spindle Clamping Screw
11110 0000	for 41877
1177E 8353	Presser Bar Spring Lifting Cam Screw for
11111 0000	123190.
1186p 8353	Feed Roll (upper) Shaft Gear Case Screw
1186D 8353	" Shaft Driving Gear Cover Screw
1193p 8353	" Roll (upper) Screw
1193D 8353	Presser Bar Spring Releasing Lever Clamp-
11000 0000	ing Screw for 123191
1239p 8345	Presser Foot Spring Screw
1307c 8352	Guide Adjusting Rod Locking Lever Hinge
1909- 0945	Screw.
1323f 8347	Shuttle (inside) Tension Regulating Screw
	for 123237

30

NO. PLATE	NAME
1323f 8347	Shuttle (outside) Tension Regulating Screw for 123240
1343d 8353	Bobbin Winder Frame Bracket Screw for 123233.
1394d 8353	Feed Shaft Driving Worm Wheel Case
1396d 8353	Cover (small) Screw Belt Shifter Frame Sliding Rod Bracket Screw
1396d 8353	Feed Roll (upper) Lifting Lever Clamping Lever Clamping Screw for 123060
1396d 8353	Feed Roll (upper) Shaft Gear Case Cover Screw, obsolete
1396d 8353	Presser Bar Spring Plunger Bushing Set Screw
1445н 8360	Needle Clamp Thread Guide Screw for 123132, obsolete
1492d 8342	Needle Clamp Thread Guide Screw for 123255.
1503e 8355	Feed Roll (upper)Adjusting Pitman (right) Nut for 123043
1512e 8342	Belt Shifter Lever Handle Nut
1512e 8342	Needle Clamp Stud Nut for 123132 and 123255.
1513J 8349	Thread Take-up Lever Roller and Screw Stud Nut for 123222 and 123248
1517e 8358	Bobbin Winder Tension Screw Stud Nut for 123249
1535e 8349	Tension Regulating Thumb Nut
1547d 8350	Thread Take-up Lever Thread Guide Roller Screw Nut for 123222 and 123248
1560c 8358	BobbinWinder Tension Regulating Thumb Nut for 123249
1606c 8355	Presser Bar Spring Regulating Screw Lock Nut for 123264
1646e 8355	Feed Roll (upper) Sleeve Screw Centre Nut.
1654c 8342	Oil Cup (large) Valve Lock Nut for 123157
1654c 8342	" " (small) Valve Lock Nut for 123161
1672c 8355	Feed Roll (upper) Shaft Extension Nut
1741c 8342	Oil Cup (large) Valve Nut for 123157
1741c 8342	" " (small) Valve Nut for 123161
1759e 8355	Feed Roll (upper) Adjusting Pitman (left) Nut for 123043
1760e 8355	Presser Bar Spring Plunger Adjusting Stud Lock Nut, obsolete
1761E 8355	Presser Bar Spring Plunger Adjusting Stud Nut, obsolete

From the library of: Superior Sewing Machine & Supply LLC

NO.	PLATE	NAME
1865	8349	Thread Take-up Lever Roller and Screw
		Stud for 123222 and 123248
2022	8343	Guide Rod Bracket (right) Dowel Pin
	0010	(short)
2022	8343	Bobbin Winder Stop Latch Arm Pin for
2022	0949	123232
0040	0004	
2049	8334	Belt Shifter Latch Plate Position Pin
2049	8334	Stop FIII
2269	8342	Needle Clamp Stud Collar Position Pin
		for 123146, 123147, 123256 and 123257
2269	8342	Thread Guard (front of arm) Steady Pin
3012	8343	Guide Adjusting Rod Bracket Dowel Pin
3012	8343	" " Hand Wheel Pin
3012	8343	" Rod Bracket (intermediate) Dowel
		Pin
3012	8343	Guide Rod Bracket (left) Dowel Pin
3012	8343	" " (right) Dowel Pin (long)
3012	8343	Presser Bar Guide Bracket Pin
4389	8343	Feed Shaft Bracket (intermediate) Dowel
4009	0949	
1000	00.40	Pin.
4389	8343	Feed Shaft Bracket (left) Dowel Pin
7585	8357	Bobbin Winder Stop Latch Hinge Pin for
		123232
.8777	8347	Shuttle (inside) Cylinder Hinge Pin for
		123238
8777	8347	Shuttle (outside) Cylinder Hinge Pin for
		123241
8786	8349	Tension Disc.
8787	8349	" Regulating Thumb Nut Washer
8788	8349	" Spring
8790	8358	Bobbin Winder Tension Disc for 123249.
8791	8358	" " " Spring for 123249
8841	8340	Guide Adjusting Rod Bracket
8842	8339	" " Coller with two 446c
8843	8331	" " Collar with two 446c " " Hand Wheel with
0010	0001	8844
8844	8331	Guide Adjusting Rod Hand Wheel Handle
0044	0001	Guide Adjusting Rod Hand wheel Handle
0070	0010	for 8843
8873	8343	Needle Bar and Presser Bar Rock Shaft
		Crank (back) Pin
8873	8343	Needle Bar and Presser Bar Rock Shaft
		Crank (front) Pin
8873	8343	Shuttle Driver Pin
8901	8344	" " with two 445c
8905	8358	Bobbin Winder Tension Spring Washer
		for 123249

From the library of: Superior Sewing Machine & Supply LLC

NO.	PLATE	NAME
8914	8339	Guide Adjusting Rod Locking Lever
		Spring
9010	8339	Guide Adjusting Rod Locking Lever
		Spring Hook for 123124
9010	8339	Feed Shaft Driving Worm Wheel Case
		Lubricant Hole Cover Chain Screw Eye
		for 123115
9010	8339	Presser Foot Spring Hook
9079	8359	Foot Lifter Treadle Pitman Rod Clamp
0010	0000	with 354c, for 123270
9082	8334	Crank Connecting Rod Hinge Pin Cotter
3002	0001	Pin
9082	8334	Oscillating Segment Connection Hinge Pin
5062	0004	Cotter Pin
9119	8339	Needle Bar and Presser Bar Rock Shaft
5115	0009	Crank (front) Slide Block
9219	8360	Thread Take-up Lever Bushing for 123222,
9219	8300	obsolete
9374	0050	Wrench Socket Pin for 123244
	8358	
9842	8334	Feed Roll (upper) Adjusting Pitman
11110	00.50	(right) Bracket Screw Washer
11140	8356	Wrench for 731, 50491 and 50492 (Acces-
11000		sories)
11622	8345	Presser Foot Spring
11913	8332	Arm Side Cover
14707	8359	Foot Lifter Treadle Pitman Rod (upper)
		for 123270
15405	8358	Bobbin Winder Friction Pulley Ring Rivet
		for 43270
16901	8347	Shuttle (inside) Bobbin for 123238
16901	8347	" (outside) Bobbin for 123241
16930	8343	Thread Take-up Cam Pin
16957	8342	Shuttle Race Ring Spring for 123202
16964	8351	Arm Shaft Gear Key
16964	8351	Balance Wheel Key
16969	8334	Arm Shaft Back Bearing Oil Cup
17738	8358	Thread Unwinder Spindle Screw Washer
		_ for 123234
19160	8350	Thread Take-up Lever Thread Guide
		Roller (small) for 123248
19510	8334	Belt Shifter Latch Spring
19613	8334	" " " Hook
19785	8343	Arm Dowel Pin
19869	8348	Shuttle (inside) Cylinder Latch Spring
		for 123238
19869	8348	Shuttle (outside) Cylinder Latch Spring
		for 123241

From the library of: Superior Sewing Machine & Supply LLC

NO.	PLATE	NAME
19877	8345	Presser Bar Spring Holder Cap Pin for
		123265
20677	8343	Feed Shaft Driving Worm Shaft Bracket
		Dowel Pin.
20677	8343	Feed Shaft Driving Worm Wheel Case
2		and Worm Shaft Bracket Dowel Pin
20677	8343	Oscillating Shaft Pinion Pin.
20677	8343	Shuttle Driver Bracket Dowel Pin
21543	8334	Belt Shifter Frame Guide Rod Collar with
		450c
21543	8334	Belt Shifter Frame Sliding Rod Collar
		with 450c
22491	8358	Bobbin Winder Bobbin Position Pin for
		43180
25030	8339	Feed Shaft Driving Worm Wheel Case
		Lubricant Hole Cover Chain Hook for
		123115
25303	8334	Feed Roll (upper) Ball, size 1/4 in., for
		123051
25446	8339	Guide Adjusting Rod Locking Lever
		Washer
27555	8359	Thread Unwinder Spool Pin for 60403
27639	8359	Foot Lifter Treadle Pitman Rod (lower)
		for 123270
27724	8359	Thread Unwinder Rod for 60403
36006	8334	Feed Roll (upper) Oil Hole Screw Washer
40552	8356	Wrench for 50347 and 50496 (Accessories)
41544	8334	Feed Shaft Driving Worm Wheel Case
		Cover (small) Screw Washer
41877	8359	Thread Unwinder Arm with 436c and two
		1177D, for 123234
		Nos. 41879 to 41881 for 123234
41879	8359	Thread Unwinder Rod
41880	8359	" " Spindle
41881	8358	" " " Disc
41883	8359	" " Thread Guide for 123234
43155	8349	" Evelet (side of arm) short
43165	8340	Guide Rod Bracket (intermediate) with
		three 445c
43166	8340	Guide Rod Bracket (left) with two 445c
43173	8357	Bobbin Winder Frame for 123232
43175	8357	" " " Plate for 123232
		Nos. 43179 to 43182 for 123232
10150	0955	
43179	8357	Bobbin Winder Spindle " " Shaft with 454c
43180	8357	and 22491
		anu 22491

From the library of: Superior Sewing Machine & Supply LLC

NO.	PLATE	NAME
43181	8357	Bobbin Winder Stop Latch with 1177D
43182	8357	" " " " Arm with 454c
43209	8344	Shuttle Driver Bracket
43235	8348	" (outside) Cylinder Latch for 123241
43236	8348	" (inside) Cylinder Latch Hinge Pin
40200	0940	for 123238
10000	0010	
43236	8348	Shuttle (outside) Cylinder Latch Hinge
		Pin for 123241
43239	8347	Shuttle (inside) Cylinder Latch for 123238
43240	7817	" " Frame for 123238
43242	7819	" (outside) Frame for 123241
	and the second second	Arm Screw Washer
43263	8334	
43263	8334	Feed Roll (upper) Shaft Extension Nut
		Washer
43270	8357	Bobbin Winder Friction Pulley with 43271,
10210	000.	two 448c and ten 15405, for 123232
43271	8357	Bobbin Winder Friction Pulley Ring
		(leather) for 43270
43273	8347	Shuttle (inside) Bobbin Centre Pin for
		43274
43273	8347	Shuttle (outside) Bobbin Centre Pin for
		43282
43274	7817	Shuttle (inside) Cylinder with 43273, for
40214	1011	123237
10000	0010	12020()
43282	8348	Shuttle (outside) Cylinder with 43273, for
		123240
43884	8356	Wrench for 354 and 363 (Accessories)
500840	8355	Belt Shifter Frame Connection Set Screw
000010		for 123023
500840	9255	Belt Shifter Lever Set Screw for 123029.
500840	8355	Feed Shaft Driving Worm Shaft Gear Set
		Screw for 123101
500840	c 8355	Feed Shaft Driving Worm Wheel Case
		Cover (small) Set Screw for 123110
501241	E 8354	Needle Bar and Presser Bar Rock Shaft
0011-1		Crank (front) Clamping Screw for
		123136
50149	0959	Presser Bar Spring Holder Connecting
50142	D 8353	Fresser bar spring nonder connecting
	00.00	Link Cap Screw.
50154	D 8353	Feed Roll (upper) Oil Hole Screw
50154	D 8353	Needle Bar Connecting Bracket Cap
		Screw, obsolete
50195	c 8353	Belt Shifter Frame Connection Position
00100	0000	Screw for 123023
50105	c 8353	Belt Shifter Lever Position Screw for
20192	0 0000	
		123029

8781-3

From the library of: Superior Sewing Machine & Supply LLC

35

.

4	
NO. PLATE	NAME
50323d 8354	Presser Bar Spring Regulating Screw for
	123264
50347e 8352	Arm Screw
50486e 8353	Crank Connecting Rod Cap Screw for
	123032
50487e 8352	Feed Roll (upper) Adjusting Pitman (left)
	Hinge Screw
50487e 8352	Feed Roll (upper) Adjusting Pitman
	(right) Hinge Screw
50487e 8352	Feed Roll (upper) Auxiliary Lifting Arm
	Connecting Link Hinge Screw (right)
50488d 8352	Feed Roll (upper) Auxiliary Lifting Arm
	Connecting Link Hinge Screw (left)
50489e 8354	Feed Roll (upper) Ball Bearing Case Cap
	Screw for 123051
50490d 8352	Feed Roll (upper) Lifting Lever Clamping
	Lever Hinge Screw
50491E 8352	Feed Shaft Driving Worm Shaft Bracket
	Screw
50492E 8352	Feed Shaft Driving Worm Wheel Case and
	Worm Shaft Bracket Screw
50493 8354	Feed Shaft Driving Worm Wheel Case
	Plug Screw (large)
50494 · 8354	Feed Shaft Driving Worm Wheel Case
	Plug Screw (small)
50495d 8352	Presser Bar Spring Holder Connecting
50400- 0054	Link Stop Screw
50496d 8354 50497c 8354	Presser Bar Spring Screw.
50497C 8354 50498p 8354	root Clamping Screw for 123193
00490D 0004	Shuttle Race Body Adjusting Screw for
50499E 8354	123202
50500c 8350	Shuttle Race Clamping Bracket Screw Thread Guide Roller Screw
50500C 8350 50501c 8352	" Take-up Lever Hinge Screw
50501c 8352	" " " " Thread Guide Roller
000020 0000	Screw for 123225, for 123222 and 123248
50503c 8354	Needle Bar Connecting Link Hinge Screw
50504c 8355	" " " " " "
000010 0000	Set Screw for 123210 to 123220
50547c 8350	Thread Take-up Lever Thread Guide
	Roller Screw for 19160 for 123248
51827 8339	Needle Bar and Presser Bar Rock Shaft
	Crank (back) Roller and Stud for
	123135
51828 8345	Presser Bar Spring Plunger Boller for
	123185 and 123267
54897 8334	Arm Oil Cup

NO.	PLATE	NAME
58277	8343	Shuttle Race Body Dowel Pin
58843	8356	Wrench and Screw Driver for 1513 (Acces-
00010	0000	sories)
58844	8356	Wrench for 344 (Accessories)
58863	8342	Oil Cup (large) Valve (brass) with 58864,
00000	0012	for 123157
58863	8342	Oil Cup (small) Valve (brass) with 58864,
00000	0042	for 123161
58864	8342	Oil Cup (large) Valve Handle (brass) for
08804	0044	58863
F0004	8342	Oil Cup (small) Valve Handle (brass) for
58864	8342	
20000	0051	58863 Feed Roll (upper) Ball Bearing Case Key
58868	8351	Thread Unwinder Thread Guide (cone)
60203	8359	
		for 60403 Thread Unwinder Base with two 446c,
60401	8359	
		for 60403
60402	8359	Thread Unwinder Thread Guide Holder
		with 447c and two 286p, for 60403
60403	8359	Thread Unwinder complete for 123233,
		Nos. 27555, 60203, 60401, 60402 and
		two each 27724 and wood screws 2 in.
		No. 10
*60669		Wrench Socket for 123244
		Nos. 61619 to 61621 for 61624
61619	8359	Foot Lifter Treadle
61620	8359	" " " Bracket
. 61621	8358	" " " Hinge Pin
61624	8359	Foot Lifter Treadle complete, Nos. 61619
		to 61621
61638	8 8356	Threading Wire (Accessories)
64848	8334	Feed Shaft Driving Worm Shaft Gear
		Driving Pinion Stud Oil Tube Oil Cup
		for 123104
*12300	1	Arm
12300) " Shaft
12300		" " Bushing (bronze) for 123091
12300		
12300		
12300		
12300		
123210		
12300	08	- Arm Shaft Gear (16 teeth) with 858c, for
12000		123211
12300	9 8333	
12000	0000	123212
		THOMAS,

From the library of: Superior Sewing Machine & Supply LLC

NO.	PLATE	NAME
123010		- Arm Shaft Gear (18 teeth) with 858c, for
		123213
123011		- Arm Shaft Gear (19 teeth) with 858c, for
		123214
123012		Arm Shaft Gear (20 teeth) with 858c, for
100010		123215
123013	-	Arm Shaft Gear (21 teeth) with 858c, for
123014		123216
120014	10.510	Arm Shaft Gear (22 teeth) with 858c, for
123015	-	123217. Arm Shaft Gear (23 teeth) with 858c, for
120010		123218
123016	1	Arm Shaft Gear (24 teeth) with 858c, for
		123219
123017		Arm Shaft Gear (25 teeth) with 858c, for
		123220
123018	8330	Balance Wheel with 344c
123019	8340	Pulley Sleeve Retaining Block
 *123020		Bed
123021	8332	Delt Chiffen (J-ft)
123021	8332	Belt Shifter (left) " " Frame with two 363c
123022	8332	" " Connection (forked)
120020	0002	with 50084c and 50195c
123024	8333	
123021	8333	" " " Sliding Rod
123026	8333	" " " Bracket
123027	8333	" " Latch
123028	8334	" " " Plate
123029	8332	" " Lever with 50084c and 50195c
123030	8333	" " " Handle
123031	8332	" " " Shaft
123032	8332	Crank Connecting Rod with 123033.
		123034 and two 50486E
123033		Crank Connecting Rod Cap for 123032
123034	8343	" " " Oil Tube for
102007	0004	123032
$123035 \\ 123036$	8334 8331	Crank Connecting Rod Hinge Pin
123030 123037	8351 8351	Feed Roll (lower) with two 605c
123037	8331	Key
123039	8333	" " (upper) " " Adjusting Pitman (left)
	2000	for 123043
 123040	8333	Feed Roll (upper) Adjusting Pitman
		(right) for 123043
 123041	8332	Feed Roll (upper) Adjusting Pitman
		(right) Bracket

From the library of: Superior Sewing Machine & Supply LLC

	PLATE	NAME
NO. 123042		Feed Roll (upper) Adjusting Pitman Coup-
123042	8333	ling for 123043
123043		Feed Roll (upper) Adjusting Pitman com-
120040		plete, Nos. 1503E, 1759E, 123039, 123040
		and 123042
123044	8331	Feed Roll (upper) Auxiliary Lifting Arm
125044	0001	with 344c
123045	8335	Feed Roll (upper) Auxiliary Lifting Arm
120040	0000	Connecting Link.
123046	8351	Feed Roll (upper) Auxiliary Lifting Arm
125040	0001	Key, obsolete
123047	8332	Feed Roll (upper) Auxiliary Lifting Arm
120011	0002	Shaft
123048	8335	Feed Roll (upper) Auxiliary Lifting Arm
120010	0000	Shaft Collar with two 436c
123049	8336	Feed Roll (upper) Ball Bearing for 123051
123049 123050	8336	" " " " Cogo for
123030	0000	" " " " " Case for 123051
123051		Feed Roll (upper) Ball Bearing Case com-
125051		plete, Nos. 123049, 123050, 123052,
		three 50489E and sixty 25303
123052	8336	Feed Roll (upper) Ball Bearing Case Cap
120002	0000	for 123051
123053	8336	Feed Roll (upper) Driving Shaft
123054	8335	" " " " " Collar with
120001	0000	" " " " " Collar with two 443c
123054	8335	Feed Roll (upper) Shaft Collar with two
		443c
123055	8330	Feed Roll (upper) Lifting Arm with 344c
123056	8351	" " " " Key, obso-
		lete
123057	8336	Feed Roll (upper) Lifting Arm Shaft
123058	8335	" " " " " Collar
		with two 434c
123058	8335	Feed Shaft Collar with two 434c
123059	8331	" Roll (upper) Lifting Lever with 354c
123060	8335	" " " " Clamping
		Lever with 1396D
123061	8336	Feed Roll (upper) Lifting Lever Guard
		Plate
123062	8351	Feed Roll (upper) Lifting Lever Key.
123063	8336	""""""""""""""""""""""""""""""""""""""
123064	8336	
		Crank with 354c.
123065	8334	Feed Roll (upper) Lifting Lever Shaft
100000	0001	Crank Pin.
123066	8331	Feed Roll (upper) Position Arm

From the library of: Superior Sewing Machine & Supply LLC

NO.	PLATE	NAME
123067	8336	Feed Roll (upper) Shaft
123068	8336	" " " Bushing
123069	8335	" " " Extension
123070	8336	" " " Gear with 429c
123071	8331	" " " " Case
123072	8359	" " " " " " Cover,
		obsolete
123073	8351	Feed Roll (upper) Shaft Gear Key
123074	8334	" " " " Universal Joint:.
123075	8336	" " " Sleeve
123076	8330	" Shaft
123077	8330	" " Bracket (intermediate)
123078	8336	" " " (left)
123079	8336	" " " (right)
123080		Feed Shaft Driving Gear (48 teeth) for
		123210
123081		Feed Shaft Driving Gear (47 teeth) for
		123211
123082	8337	Feed Shaft Driving Gear (46 teeth) for
		123212
123083		Feed Shaft Driving Gear (45 teeth) for
		123213
123084		Feed Shaft Driving Gear (44 teeth) for
		123214
123085		Feed Shaft Driving Gear (43 teeth) for
		123215
123086		Feed Shaft Driving Gear (42 teeth) for
		123216
123087		Feed Shaft Driving Gear (41 teeth) for
		123217
123088		Feed Shaft Driving Gear (40 teeth) for
		123218
123089		Feed Shaft Driving Gear (39 teeth) for
100000		123219.
123090		Feed Shaft Driving Gear (38 teeth) for
102001	0000	123220
123091 123092	8330	Feed Shaft Driving Gear Bracket
123092	8331	
123093	8351 8337	Rey
123094 123095	8351	worm with two 448c
123095	8337	Key
123090 123097	8337	" " " Shaft " " " Bracket
123097	8335	" " " Bushing
120000	0000	(intermediate) bronze
123099	8335	Feed Shaft Driving Worm Shaft Bushing
120000	0000	(lower)
		(10

From the library of: Superior Sewing Machine & Supply LLC

40.

NO. P	LATE	NAME
123100	8335	Feed Shaft Driving Worm Shaft Bushing
		(upper)
123101	8337	Feed Shaft Driving Worm Shaft Gear
		(bevel) with 50084c
123102	8335	Feed Shaft Driving Worm Shaft Gear
120102	0000	Driving Pinion
100100	0995	Feed Shaft Driving Worm Shaft Gear
123103	8335	Driving Pinion Stud.
100104	0004	Feed Shaft Driving Worm Shaft Gear
123104	8334	Driving Pinion Stud Oil Tube with
		-
		64848
	8351	Feed Shaft Driving Worm Shaft Gear Key
123106	8338	
		Washer
	8339	Feed Shaft Driving Worm Washer
123108	8337	" " " Wheel with
		354c
123109	8331	Feed Shaft Driving Worm Wheel Case
		and Worm Shaft Bracket
123110	8337	Feed Shaft Driving Worm Wheel Case
		Cover (small) with two 50084c
123111	8337	Feed Shaft Driving Worm Wheel Case
		Cover (small) Washer (leather)
123112	8337	Feed Shaft Driving Worm Wheel Case
		Cover (large)
123113	8337	Feed Shaft Driving Worm Wheel Case
		Cover (large) Packing (paper)
123114	8338	Feed Shaft Driving Worm Wheel Case
		Lubricant Hole Cover
123115	8339	Feed Shaft Driving Worm Wheel Case
100110	0000	Lubricant Hole Cover Chain with 9010
		and 25030
123116	8339	Feed Shaft Driving Worm Wheel Case
		Plug Screw (large) Washer (leather)
123117	8351	Feed Shaft Driving Worm Wheel Key
123118	8340	" " Gear with 429c
123119	8351	" " " Key
123120	8331	Guide (left) with 344c
123120	8331	" (right) with 344c
123121	8330	" Adjusting Rod (screw)
123122	8338	" " "Flange with two 437c
123123	8338	" " Locking Lever with
120124	0000	311c and 9010
123125	8339	Guide Adjusting Rod Locking Lever Stop
123125	8340	" Connecting Rod
123120	8330	" Rod (lower)
123127 123128	8340	" " (upper)
123128	0940	(upper)

From the library of: Superior Sewing Machine & Supply LLC

41

•

NO.	PLATE	. NAME
123129	8340	Guide Rod Bracket (right) with 445c
123130		Leg
123131	8346	Needle Bar for 123132, obsolete
123132		Needle Bar complete, Nos. 1445H, 123131,
		123146 to 123150 and four 1512E, obso-
		lete
123133	8338	Needle Bar and Presser Bar Rock Shaft
123134	8340	<i></i>
		Bracket
123135	8338	Needle Bar and Presser Bar Rock Shaft
100100		Crank (back) with 795c and 51827
123136	8338	Needle Bar and Presser Bar Rock Shaft
100107	0000	Crank (front) forked, with two 50124E
123137	8339	Needle Bar and Presser Bar Rock Shaft
123138	8340	Crank (front) Slide Block Hinge Pin
120108	8340	Needle Bar and Presser Bar Rocking
123139	8338	Frame Needle Bar and Presser Bar Rocking
120100	,0000	Frame Guide (lower)
123140	8338	Needle Bar and Presser Bar Rocking
	0000	Frame Guide (upper)
123141	8339	Needle Bar and Presser Bar Rocking
		Frame Position Block
123142	8339	Needle Bar Bushing
123143	8338	" " Connecting Bracket with 692p
123144	8360	" " " Cap Screw
		Washer, obsolete
123145	8341	Needle Bar Connecting Link
	Nos. 1	23146 to 123150 for 123132, obsolete
100140		
$123146 \\ 123147$	8360	Needle Clamp Stud (left) with 2269
123147 123148	8360 8360	(light) with 2209
123140	8360	
123150	8360	" " " (right) " " Thread Guide
123151	8341	" Plate with 123152 and 123153, for
		No. 31 Needle
123152	8341	Needle Plate Slide (left) for 123151 and
		123245
123153	8341	Needle Plate Slide (right) for 123151 and
		123245
123154	8340	Oil Cup (large) for 123157
123155	8340	"""" Cover for 123157
123156	8342	" " " Tube for 123157
123157	8340	Oil Cup (large) complete, Nos. 724b,
		123154, 123155, two 123261 and three
		each 1654c, 1741c, 58863 and 123156

From the library of: Superior Sewing Machine & Supply LLC

NO.	PLATE	NAME
123158	8341	Oil Cup (small) for 123161
123159	8341	" " " Cover for 123161
123160	8342	" " " Tube for 123161
123161	8341	Oil Cup (small) complete, Nos. 724D,
120101	0011	1654c, 1741c, 58863 and 123158 to
		123160
123162	8359	Oil Pipe for oiling inside shuttle
123162	8359	" " " " outside shuttle
123103 123164	8342	"• " Strap (back)
123164 123165	8342	" " " (front)
123165	8343	" Tube for oiling 123032
123167	8343	" " " " 123169
123167	8343	" " " oscillating shaft bear-
123108	8949	ing:
100100	0040	Oscillating Segment (bronze) with two
123169	8340	692D
100170	0940	Oscillating Segment Connection
123170	8340	" " " Hinge Pin
123171	8340	" Shaft
123172	8344	" " Collar with two 434c
123173	8341	" " Pinion with 448c
123174	8341	1 mion with 1100
123175	8344	Presser Bar
123176	8345	Guide Diacket with 1910
123177	8345	Guidorrinni
123178	8359	Spring (lower) obsolete
123179	8359	(upper) obsorece
123180	8346	Diacket with 1020,
		obsolete
123181	8341	Presser Bar Spring Holder Connecting
		Link
123182	8345	Presser Bar Spring Holder Connecting
		Link Hinge Stud
123182		Presser Bar Spring Holder Hinge Stud
123183	8345	Connecting Link
		Hinge Stud Cotter Pin.
123183	8345	Presser Bar Spring Holder Hinge Stud
		Cotter Pin
123184	8346	Presser Bar Spring Plunger for 123185,
		obsolete
123185	i —	Presser Bar Spring Plunger complete, Nos.
		51828, 123184, 123188 and 123189, ob-
		solete
123186	6 8360	Presser Bar Spring Plunger Adjusting
		Stud, obsolete
123187	Contraction of the	Presser Bar Spring Plunger Bushing
123188	8 8345	" " " Roller Stud
		for 123185 and 123267
		· · · · · · · · · · · · · · · · · · ·

From the library of: Superior Sewing Machine & Supply LLC

NO.	PLATE	NAME
123189	8345	Presser Bar Spring Plunger Roller Stud
		Cotter Pin for 123185 and 123267
123190	8346	Presser Bar Spring Lifting Cam (two
120100	0040	pieces) with 832c and two 1177E
100101	0940	preces) with 852c and two 1177E
123191	8346	Presser Bar Spring Releasing Lever with
100100		1193р
123192	8346	Presser Bar Spring Releasing Lever Shaft
		(eccentric)
123193	8341	Presser Foot with 50497c
123194	8330	Pulley (loose) with 448c and 123195
123195	8343	" Oil Tube (brass) for 123194
123196	8340	" Sleeve
		Nos. 123197 to 123201 for 123202
123197	8344	Shuttle Race Body (left)
123198	8344	" " (right)
123199	8342	" " Separating Collar
123200	8344	" " Ring (left)
123201	8344	" " " (right)
123202		Shuttle Race (flexible) complete, Nos.
		123197, 123198, 123200, 123201, two
		each 50498p, 123199 and six each 660p
		and 16957
123203	8346	Shuttle Race Clamping Bracket
123204	8349	Bobbin Winder Thread Eyelet
123204	8349	Tension Thread Eyelet
123204	8349	Thread Eyelet (side of arm) long
123205	8360	" " (front of arm) obsolete
123206	8349	" Guard (side of arm)
123207	8350	" Guide Roller
123208	8350	" " " Cover
123209	8350	" " " Thread Guard
123210		" Take-up Cam (48 stitches to the
100011		foot) with 432c and 50504c
123211		Thread Take-up Cam (44 stitches to the
100010		foot) with 432c and 50504c
123212	8344	Thread Take-up Cam (40 stitches to the
100010		foot) with 432c and 50504c
123213		Thread Take-up Cam (37 stitches to the
100014		foot) with 432c and 50504c
123214		Thread Take-up Cam (34 stitches to the
123215		foot) with 432c and 50504c
123215		Thread Take-up Cam (32 stitches to the
 123216		foot) with 432c and 50504c
 123210	1. A. S.	Thread Take-up Cam (30 stitches to the
		foot) with 432c and 50504c

From the library of: Superior Sewing Machine & Supply LLC

NO.	PLATE	NAME
123217		Thread Take-up Cam (28 stitches to the
		foot) with 432c and 50504c
123218		Thread Take-up Cam (26 stitches to the
120210		foot) with 432c and 50504c
123219		Thread Take-up Cam (24 stitches to the
125219		foot) with 432c and 50504c
100000		Thread Take-up Cam (23 stitches to the
123220		foot) with 432c and 50504c
123221		Thread Take-up Lever for 123222, obso-
		lete
123222		Thread Take-up Lever complete, Nos.
		202b, 1513J, 1547b, 1865, 50502c,
		123221, 123223, 123224, 123226 and
		two each 9219 and 123225, obsolete,
		use 123248
		100000 100000 www 100040
	Nos. 1	23223 to 123226 for 123222 and 123248
123223	8349	Thread Take-up Lever Oil Tube
123224		" " " " " Strap
123225		" " " " Strap " " " Thread Guide Roller
120220		(large)
123226	8350	Thread Take-up Lever Thread Guide
120220	0000	Roller (large) Cover
123227	8350	Thread Take-up Lever Washer
		Work Guard Rod
123228		" " " Clamp
123229		Bobbin Winder Bracket for 123233
123230		" " Frame Bracket for 123233
123231		Traine Brachee for 120202
123232		101 120200, 1105. 1012,
		567b, 2022, 7585, 43173, 43175, 43179 to
		43182, 43270 and 123231
123233	3	Bobbin Winder (automatic) complete,
1.14		Nos. 123230, 123232 and two each 338E
		and 1343D
123234	4 8359	Thread Unwinder complete, for two large
		spools, cones or cops of thread, Nos.
		41877, 41879 and two each 575E, 17738,
		41880, 41881 and 41883
12323	5 8356	Wrench for 50124
12323	6 8347	Shuttle (inside) Tension Spring for 123237
12323		" " Cylinder 43274 with 1323F
12020		and 123236, for 123238
12323	8 8347	
12020	0 0011	plete, Nos. 8777, 16901, 19869, 43236,
		43239, 43240 and 123237
10202	9 8348	
12020	0 0040	123240

From the library of: Superior Sewing Machine & Supply LLC

NO.	PLATE	NAME
123240		- Shuttle (outside) Cylinder 43282 with
		1323F and 123239, for 123241
123241	8348	
		complete, Nos. 8777, 16901, 19869,
		43235, 43236, 43242 and 123240
*123242		Wrench Socket Shank for 123244
123243	8356	
123244	8356	
		60669, 123242 and 123243
123245		Needle Plate with 123152 and 123153, for
		Nos. 27 and 29 Needles
123246	8346	
123247	8350	" " " Thread Guiding Pin
		for 123248
123248		Thread Take-up Lever complete, Nos.
		202b, 1513j, 1865, 50502c, 50547c,
		123223, 123224, 123226, 123246, 123247
123249		and two each 1547p, 19160 and 123225
120249		Bobbin Winder Tension complete for
		123251, Nos. 850E, 1517E, 1560c, 8791, 8905 and two 8790
123250	8357	Bobbin Winder Tension Bracket for
	0001	123251
123251		Bobbin Winder Tension Bracket complete,
		Nos. 123249, 123250 and 123252
123252	8358	Bobbin Winder Tension Bracket Thread
		Eyelet for 123251
123253	8332	Belt Shifter (right)
123254	8338	Needle Bar for 123255
123255		Needle Bar complete, Nos. 123254, 123256
		to 123260, two 1492D and four 1512E.
		Nos. 123256 to 123260 for 123255
123256	8342	Needle Clamp Stud (left) with 2269
123257	8342	" " (right) with 2269
123258 123259	8342	Collar (left)
123259	8342 8342	(right)
123260		Inread Guide
123262		Oil Cup (large) Position Pin for 123157
123262	8344 8344	Presser Bar Spring (flat).
123263		" " Holder for 123264 Presser Bar Spring Holder complete, Nos.
LUCIOT		164E, 1606c, 50323D, 123263 and 123265
123265	8345	Presser Bar Spring Holder Cap with four
		19877, for 123264
123266	8341	Presser Bar Spring Plunger for 123267
		opring 1 million 101 120201

From the library of: Superior Sewing Machine & Supply LLC

46

NO.	PLATE	NAME
123267		Presser Bar Spring Plunger complete, Nos. 51828, 123188, 123189 and 123266
123268	8345	Thread Guard (front of arm)
123269	8343	Oil Tube for oiling arm shaft intermediate bearing.
. 123270	8359	Foot Lifter Treadle Pitman complete, Nos. 14707, 27639 and two 9079

47

ILLUSTRATIONS OF PARTS

FOR

MACHINE No. 123-1



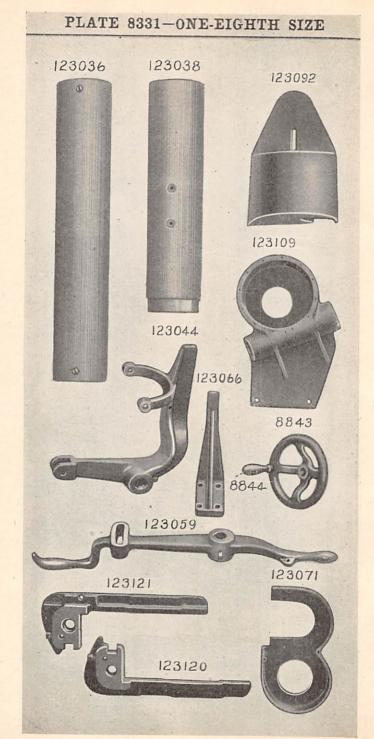
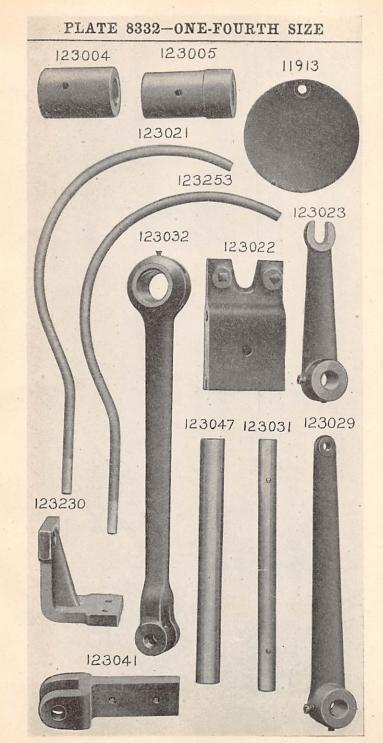



PLATE 7819-FULL SIZE


43242










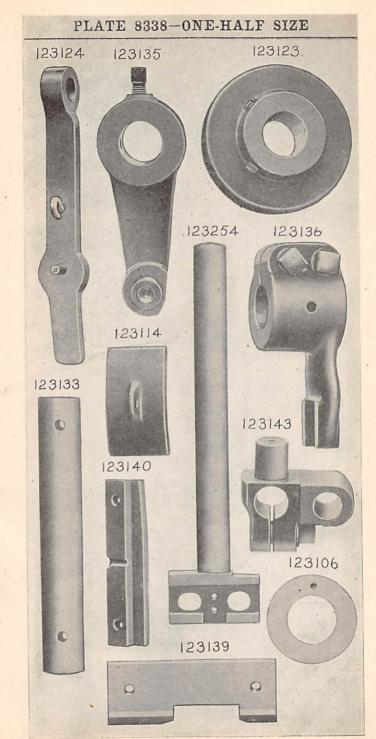








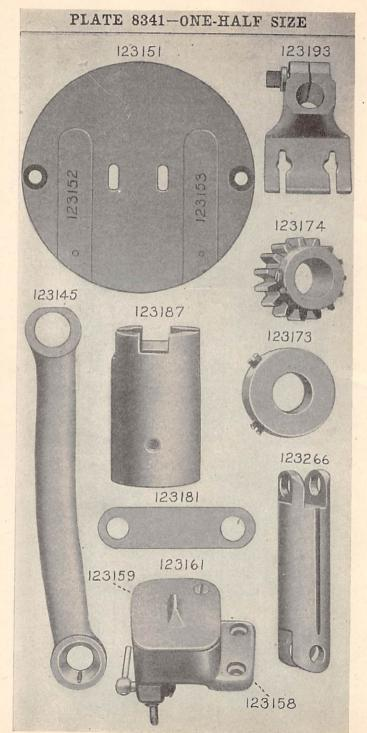


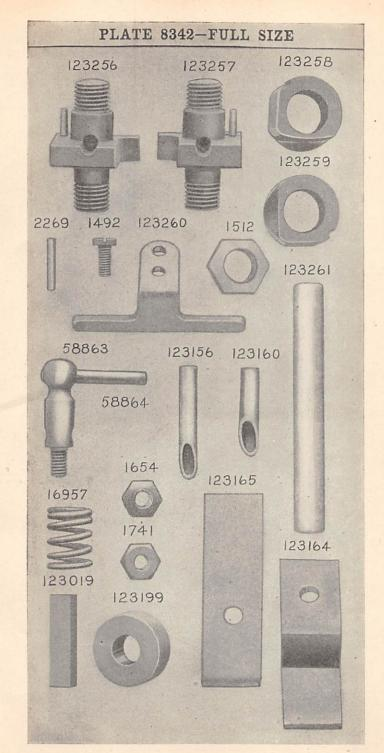














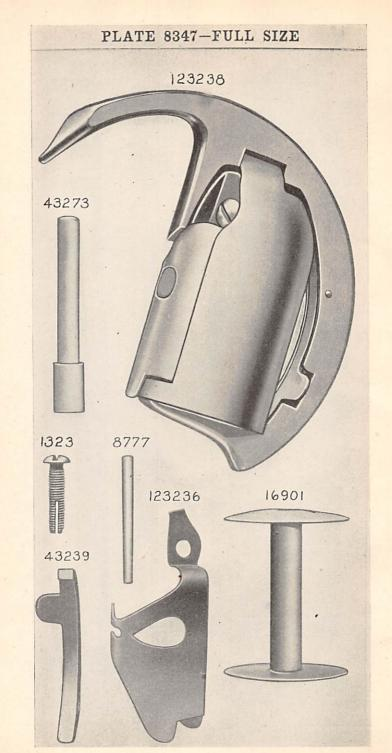





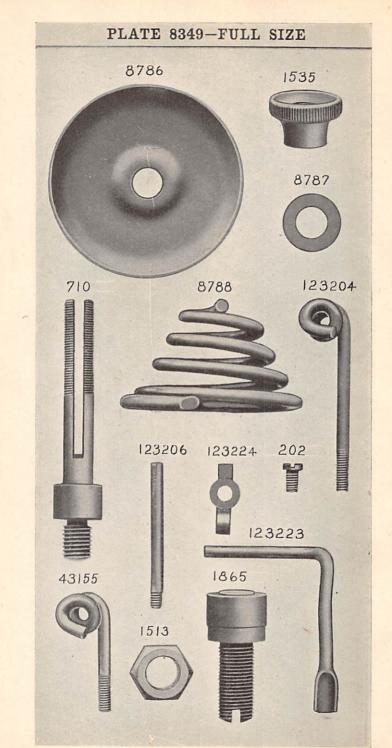





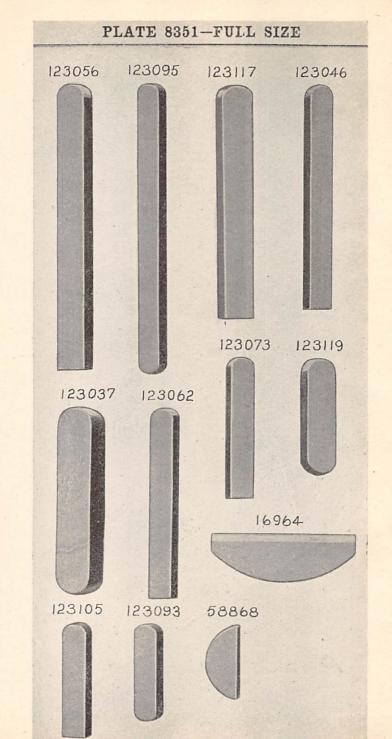














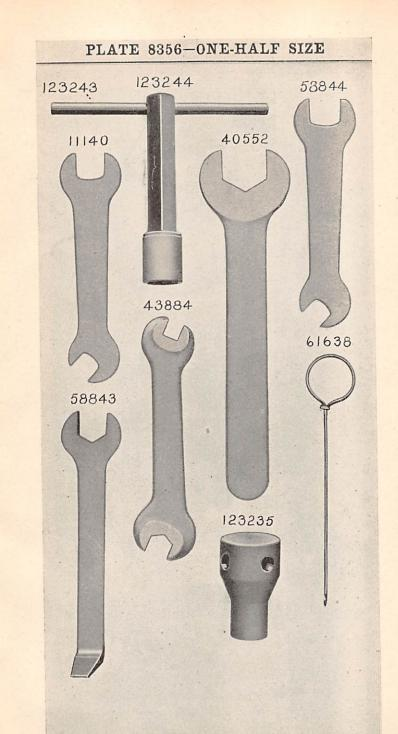


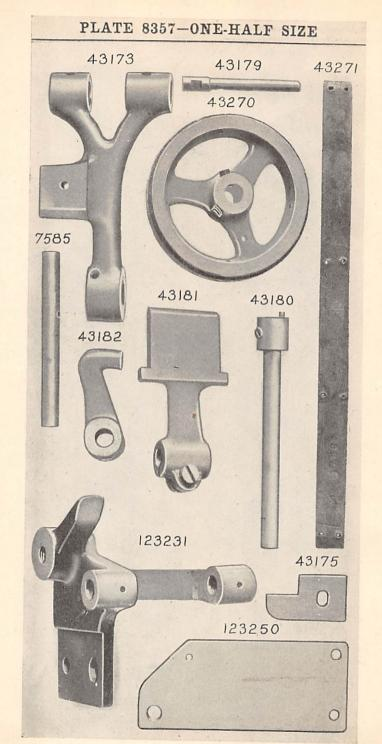















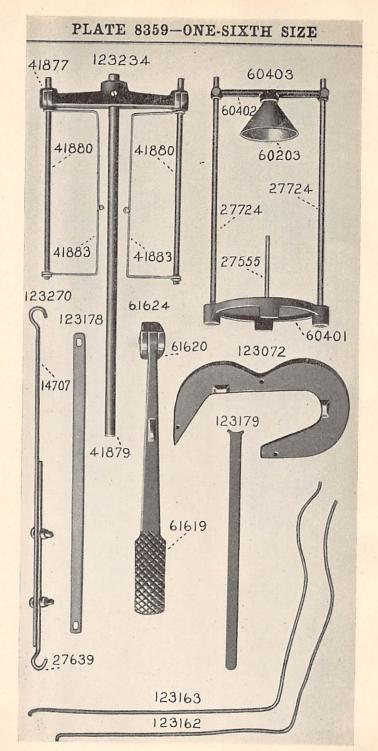


PLATE 8360-FULL SIZE

